# UNIVERSITY FOR DEVELOPMENT STUDIES, TAMALE FACULTY OF AGRICULTURE, TAMALE DEPARTMENT OF AGRONOMY

EFFECTS OF PEARL MILLET (Pennisetum glaucum L.)–COWPEA (Vigna unguiculata L.) INTERCROP ON Striga hermonthica (DEL.) BENTH, YIELD COMPONENTS AND GRAIN YIELD IN THE SUDAN SAVANNAH ZONE OF GHANA

BY

PETER AKANFAH ASODEWINE B.Sc. (AGRICULTURE TECHNOLOGY) (UDS/MCS/0012/17)

THESIS SUBMITTED TO THE DEPARTMENT OF AGRONOMY, FACULTY OF AGRICULTURE, UNIVERSITY FOR DEVELOPMENT STUDIES IN PARTIAL FULFILLMENT OF THE REQUIREMENT FOR THE AWARD OF MASTER OF PHILOSOPHY DEGREE IN CROP SCIENCE

MARCH, 2020



## DECLARATION

# Supervisors'

We, hereby declare that the preparation and presentation of the thesis was supervised in accordance with the guidelines on supervision of thesis laid down by the University for Development Studies.

Dr. Shirley Lamptey

(Principal Supervisor)

Signature

.....

Date

.....



UNIVERSITY FOR DEVELOPMENT STUDIES

Prof. Israel K. Dzomeku......(Co-Supervisor)Signature

.....

Date

## ABSTRACT

Field experiment was conducted on naturally *Striga hermonthica* infested field in the Kassena-Nankana East District of the Upper East Region during the 2018 cropping season. This was to investigate effects of Striga tolerant pearl millet varieties intercropped with cowpea on S. hermonthica, crop yield and yield components. The study was a 4 x 3 factorial experiment consisting of four pearl millet varieties (Akadkom, Kaanati, Naad kohblug and Waapp naara) and three cropping patterns (Sole millet, Millet-cowpea (1:1) and millet-cowpea (2:1) laid out in a Randomized Complete Block Design with three replications. Results showed that Naad kohblug gave the highest plant height of 171 cm whilst Waapp naara gave the shortest at 9 WAP. Highest leaf area index was obtained with Naad kohblug (5.5) whilst Waapp naara gave the lowest leaf area index of 2.6 at 9 WAP. Grain yields of Akad-kom (1892 kg/ha) was the highest with millet-cowpea (1:1) as the best cropping pattern. S. hermonthica emergence and shoot biomass was highest with Waapp naara variety, which also gave the lowest grain yields (1778 kg/ha) and 1000 grain weight (8.3 g). Millet-cowpea (1:1) cropping pattern had the lowest Striga numbers and shoot biomass. Longest panicle length was obtained by Naad kohblug (31.1cm). Shortest days to 50% heading were found in Kaanati (40) and Akad-kom (42). Naad kohblug variety and MC (1:1) cropping pattern gave best total LER of 1.44 and 1.41 respectively. Grain yield was negatively correlated with *Striga* count (r = -0.42). Millet-cowpea (1:1) cropping pattern exhibited suicidal germination of Striga seeds, enhanced soil fertility and promoted Striga seed bank depletion of 46%. Resource poor farmers in Striga endemic areas could plant Akad-kom and Naad kohblug varieties as sole crops or intercropped with cowpea (1:1) to manage *Striga hermonthica* and maximize grain yields.



#### ACKNOWLEDGEMENT

First of all I thank 'Almighty God' who has blessed me with the opportunity and strength to successfully complete this work. Glory is to His holy name. I wish to express my whole-hearted appreciation to Dr. Shirley Lamptey of the Faculty of Agriculture, Department of Agronomy, University for Development Studies, for her able guidance and constructive criticism, suggestions, close supervision and constant moral support throughout the period of my study and in the thesis preparation which made the goal easy and to reach this stage. It is a moment of great deep sense of indebtedness to Prof. Israel K. Dzomeku for his valuable suggestions. God bless you and your family. The author expresses his gratitude to Mr. Peter Anabire Asungre, of SARI, Manga-Bwaku for the support and assistance provided during the entire experimental period. With all honour, thank you for the material and immaterial assistance. Thanks are also extended to Mr. Halidu Agolisi Mamudu for his technical support. Special thanks are extended to my wife Saah Mercy Wobigoo, and children for their endurance, unfailing support, continued encouragement, and understanding. I am also grateful to my parents, Mr. William Asodewine Atigituure and Mrs. Janet Akumpaaya Asodewine and other members of my family for their encouragement and support. Finally, my thanks go to all the numerous people for their support.



# **DEDICATION**

This research work is dedicated to the Almighty God, to whom all hearts are open, all desires known and from whom no secrets are hidden, to my parents, dear wife and children (Abel Akanfah, Peace Akanfah and Faith Awinbono Akanfah) and to my siblings.



# TABLE OF CONTENTS

CONTENT PAGE
DECLARATION i
ABSTRACTii
ACKNOWLEDGEMENT iii
DEDICATION iv
TABLE OF CONTENTSv
LIST OF TABLES
LIST OF FIGURES xii
LIST OF PLATES
LIST OF APPENDICES xiv
CHAPTER ONE
1.0 INTRODUCTION1
1.1 Problem statement2
1.2 Justification
1.3 Main objective4
1.3.1 Specific objectives were to:
CHAPTER TWO
2.0 LITERATURE REVIEW
2.1 Pearl millet botany and morphology
2.2 Importance and uses of pearl millet7
2.3 Climate change and conservation of pearl millet9
2.4 Biotic constraints for pearl millet production10



2.5 The genus and life cycle of <i>Striga hermonthica</i>	1
2.6 Origin, distribution and host range of <i>Striga</i> 13	3
2.7 <i>Striga</i> economic importance	4
2.8 <i>Striga hermonthica</i> control Methods15	5
2.8.1 Methods of mechanical and cultural control15	5
2.8.1.1 Crop rotation practice on <i>Striga hermonthica</i> management	6
2.8.1.2 Intercropping practice on <i>Striga hermonthica</i> management17	7
2.8.1.3 Hand pulling	8
2.8.1.4 Fertilizer application on <i>Striga hermonthica</i> management	9
2.8.1.5 Trap and catch crops	0
2.8.2 Biological control	1
2.8.3 Chemical control	1
2.9 Cropping systems in Ghana	2
2.10 Factors that influence intercropping systems of cereal-legumes	2
2.10.1 Maturity of the crops	3
2.10.2 Compactible crops	3
2.10.3 Time of planting	4
2.11 Benefits of intercropping systems	4
2.11.1 Water use efficiency	5
2.11.2 Nutrient use efficiency	5
2.11.3 Radiation use efficiency	6
2.11.4 Weed control	7
2.12.5 Pests and diseases	8



.6 Erosion control	
2 Land equivalent ratio or land productivity	28
TER THREE	31
MATERIALS AND METHODS	31
Experimental site	31
Experimental design and treatments	
Pearl millet varieties and cropping patterns	34
1 Factor 1: Pearl millet varieties	34
1 Factor 2: Cropping patterns	34
Preparation of land and seed planting	
Management of plants in the field	
Data colletion	
1. Soil sampling and analyses	
1.1 Soil pH	40
1.2 Soil organic carbon	40
1.3 Soil total nitrogen	41
1.4 Available phosphorous	42
1.5 Extraction of exchangeable cations	43
1.6 Determination of exchangeable potassium	43
1.7 Determination of calcium and magnesium exchangeable	44
2 Striga hermonthica seed bank determination before planting and after	r harvest45
3 Striga count and Biomass	45
4 Millet traits measurements	45
	Land equivalent ratio or land productivity



3.6.4.1 Plant height	45
3.6.4.2 Number of leaves	46
3.6.4.3 Pearl millet leaf area (LA)	46
3.6.4.3.1 Pearl millet leaf area index (LAI)	47
3.6.4.4. Tiller count	47
3.6.4.5 Reproductive tiller number	47
3.6.4.6 Days to 50% heading of pearl millet	48
3.6.4.7 Length, diameter and weight of panicle	48
3.6.4.8 Number of days to maturity	48
3.6.4.9 Biomass/Stover weight	48
3.6.4.10 1000 seed weight and Total grain yield	48
3.6.5 Cowpea traits	49
3.6.5.1 Plant height	49
3.6.5.2 Number of leaves	49
3.6.5.3 Nodule count	49
3.6.5.4 Effective nodules and nodule dry weight	50
3.6.5.5 Biomass yield	50
3.6.5.6 Number of pods and seeds per plant	50
3.6.5.7 Weight of hundred seeds and grain yield	50
3.6.6 Land equivalent ratio	51
3.7 Analysis of data	51
CHAPTER FOUR	53
4.0 RESULTS	53



4.1 Rainfall in 2018
4.2 Initial and postharvest soil analysis for soil physico-chemical properties
4.3 Initial and postharvest <i>Striga</i> seed bank determination
4.4 Percentage reduction in soil <i>Striga</i> seed bank
4.5 Pearl millet growth data
4.5.1 Plant height
4.5.2 Leaf area index (LAI)
4.5.3 Pearl millet tiller count
4.5.4 Pearl millet productive tiller count
4.5.5 Days to 50% heading for pearl millet63
4.6 <i>Striga</i> data64
4.6.1 <i>Striga</i> count
4.6.2 <i>Striga</i> biomass production
4.7 Pearl millet yield data
4.7.1 Pearl millet panicle length, girth and weight of panicle
4.7.2 Pearl millet 1000 grain weight, yield of grain and stover yield70
4.8 Cowpea Data72
4.8.1 Height of the cowpea plant, number of branches and number of leaves
4.8.2 Cowpea number of nodules, dry weight and efficient percentage of nodules74
4.8.3 Number of pods per plant and seed number per pod76
4.8.4 Cowpea 100 seed weight, grain and haulm yield78
4.9 Land equivalent ratio80
4.10 Relationships between pearl millet agronomic parameters and <i>Striga</i> counts81



CHAPTER FIVE			
5.0 DISCUSSION OF RESULTS			
5.1 Soil physico-chemical analysis before planting and after harvest			
5.2 Initial and postharvest <i>Striga</i> seed bank determination			
5.3 Pearl millet-cowpea intercrop reduced percent <i>Striga</i> seed bank83			
5.4 Pearl millet–cowpea intercrop reduced <i>Striga</i> numbers85			
5.5 Pearl millet-cowpea intercrop reduced <i>Striga</i> biomass production			
5.6 Effect of intercropping on plant height of pearl millet			
5.7 Effect of intercropping on leaf area index (LAI) of pearl millet90			
5.8 Effect of intercropping on days to 50% heading of pearl millet91			
5.9 Effect of intercropping on tiller and productive tiller counts			
5.10 Pearl millet-cowpea intercrop improved grain and biomass yield			
5.11 Relationship between pearl millet agronomic parameters and Striga counts94			
5.12 Pearl millet-cowpea intercrop enhanced land equivalent ratio			
CHAPTER SIX			
6.0 CONCLUSION AND RECOMMENDATIONS97			
6.1 Conclusions			
6.2 Recommendations			
REFERENCES			
APPENDICES			



# LIST OF TABLES

TABLE	TITLE	PAGE
1: Treatment com	bination	35
2: Initial soil samp	ple analysis	54
3: Soil sample anal	lysis after harvest	55
4: Effect of milliet	-cowpea intercrop on millet plant height	58
5: Effect of millet-	cowpea intercrop on leaf area index	60
6: Effect of pearl n	nillet-cowpea intercrop on tiller counts	61
7: Effect of pearl n	nillet-cowpea intercrop on productive tiller counts	62
8: Effects of pearl	millet variety and cropping pattern on Striga count	65
9: Striga biomass (	(g/ha) production at 8, 10, 12 and 14 WAP	67
10: Effect of millet	t-cowpea intercrop on the pearl millet yield attributes	69
11: Effect of millet	t-cowpea intercrop on grain and stover yield	71
12: Effect of millet	t-cowpea intercrop on cowpea growth parameters	73
13: Effect of pearl	millet-cowpea intercrop on nodules dry weight	75
14: Effect of millet	t-cowpea intercrops on pod plant <sup>-1</sup> and seed pod <sup>-1</sup>	77
15: Effect of millet	t-cowpea intercrop on seed weight, grain and haulm yield	79
16: Effect of interc	cropping on land equivalent ratio	80
17: Relationship be	etween pearl millet agronomic parameters and Striga cour	nt81



# LIST OF FIGURES

FIGURE	TITLE	PAGE
1: A generalised life c	cycle of witch weed, Striga spp	12
2: Striga in Pearl mill	et	13
3: Map of Ghana show	wing Kassana/Nankana East District	
4: Map of Kassena/Na	ankana East District	
5: Rainfall during the	2018 cropping season at Natugnia-Sirigu	53
6: Effect of treatments	s on S. hermonthica soil seed bank. Bars represent SEM	456
7: Percentage reductio	on in soil Striga seed bank. Bars represent SEM	57
8: Days to 50% heading	ng of pearl millet as affected by treatments	63



# LIST OF PLATES

PLATES 7	TITLE	PAGE
1. Akad-kom		
2. Kaanati		
3. Naad kohblug		36
4. Waapp naara		
5. Sole pearl millet		
6. Sole cowpea		
7. One row of pearl millet to one ro	row of cowpea	
8. Two rows of pearl millet to one	e row of cowpea	
9: Weed control at 2 WAP		
10: Weed control at 5 WAP		
11. Measuring plant height		46
12. Pearl millet tiller count		47



# LIST OF APPENDICES

APPENDICES	TITLE	PAGE
1: Analysis of variance for ini	tial Striga hermonthica soil seed	
2: Analysis of variance for po	stharvest Striga hermonthica soil.	
3: Analysis of variance for pea	arl millet plant height, 3 WAP	
4: Analysis of variance for pea	arl millet plant height, 5 WAP	
5: Analysis of variance for pea	arl millet plant height, 7 WAP	
6: Analysis of variance for pea	arl millet plant height, 9 WAP	
7: Analysis of variance for pea	arl millet leaf area, 3 WAP	
8: Analysis of variance for pea	arl millet leaf area, 5 WAP	
9: Analysis of variance for pea	arl millet leaf area, 7 WAP	
10: Analysis of variance for p	earl millet leaf area, 9 WAP	
11: Analysis of variance for ti	ller count, 3 WAP	
12: Analysis of variance for ti	ller count, 5 WAP	
13: Analysis of variance for ti	ller count, 7 WAP	
14: Analysis of variance for ti	ller count, 9 WAP	
15: Analysis of variance for p	roductive tiller count, 7 WAP	
16: Analysis of variance for p	roductive tiller count, 9 WAP	
17: Analysis of variance for da	ays to 50% heading	
18: Analysis of variance for S	triga count, 8 WAP	
19: Analysis of variance for S	triga count, 10 WAP	
20: Analysis of variance for S	triga count, 12 WAP	
21: Analysis of variance for S	triga count, 14 WAP	



22: Analysis of variance for <i>Striga</i> biomass, 8 WAP	5
23: Analysis of variance for <i>Striga</i> biomass, 10 WAP13	5
24: Analysis of variance for <i>Striga</i> biomass, 12 WAP13	5
25: Analysis of variance for <i>Striga</i> biomass, 14 WAP13	6
26: Analysis of variance for cumulative <i>Striga</i> count13	6
27: Analysis of variance for panicle length (cm)13	6
28: Analysis of variance for panicle girth (cm)13	7
29: Analysis of variance for panicle weight (g)13	7
30: Analysis of variance for pearl millet 1000 grain weight (g)13	7
31: Analysis of variance for pearl millet grain yield (kg/ha)13	8
32: Analysis of variance for pearl millet Stover yield (kg/ha)13	8
33: Analysis of variance for cowpea plant height (cm), 7 WAP13	8
34: Analysis of variance for cowpea number of leaf branches per plant13	9
35: Analysis of variance for cowpea number of leaves per plant, 7 WAP13	9
36: Analysis of variance for number of nodules per plant13	9
37: Analysis of variance for nodule dry weight (g)14	0
38: Analysis of variance effective nodule percent14	0
39: Analysis of variance for number of pods per plant of cowpea14	0
40: Analysis of variance for number of seeds per pod of cowpea14	-1
41: Analysis of variance for 100 seed weight (g) of cowpea14	-1
42: Analysis of variance for cowpea grain yield (kg/ha)14	-1
43: Analysis of variance for cowpea haulm yield (kg/ha)14	2
44: Analysis of variance for partial land equivalent ratio (PLERc)14	-2



45: Analysis of variance for partial land equivalent ratio (PLERm)	142
46: Analysis of variance for land equivalent ratio (LER)	143



#### CHAPTER ONE

## **1.0 INTRODUCTION**

Pearl millet (*Pennisetum glaucum* (L.) R. Brown) is a major cereal grown primarily in Africa and Asia in tropical semi-arid regions of the world (Vanisha *et al.*, 2011). It ranks after maize, rice and sorghum as the fourth most significant tropical cereal crop in the world (FAOSTAT, 2015). It is particularly crucial in marginal agricultural cultivation areas in sub-Saharan Africa where it offers food, feed and fodder to millions of individuals and animals (Camara *et al.*, 2005; Angarawai *et al.*, 2008; Nambiar *et al.*, 2011). India and Africa are the most important producers with more than 85% of the world's production (FAOSTAT, 2015).

Pearl millet is an important crop in Niger, Mali, Burkina Fasso and Nigeria where it is either ranked first, second or third most important cereal crop (FAOSTAT, 2016). Pearl millet is a staple food crop for more than 90 percent of the population and ranks third as a staple crop in northern Ghana after maize and sorghum (Asungre, 2014). It is harvested earlier than other crops to mark the end of the "Hunger gap" for most subsistence farmers of the north when the previous year's grain stock is exhausted. For millions of poor people in the areas where it is produced, it is a source of protein, vitamins, minerals and carbohydrates. Pearl millet is a dual purpose crop as it provides human food, poultry feed and livestock feed (Mati and Rodriquez, 2010). The composition of millet grain is approximately 62-72% carbohydrates, 11% protein, 4-8% fat, 1.5-2.7% Ash, 3.68 mg/g Lysine and 270-390 ppm Phosphorous (Asungre, 2014).



In the Sahelian and Sudan savannah regions, where the average annual rainfall ranges from 650 to 1200 mm, pearl millet is mainly produced as a rainfed cereal crop. It is usually planted between May and June and sometimes July, and most times in mixed/intercropped with sorghum.

#### **1.1 Problem statement**

Pearl millet is the least researched crop in terms of improvement despite its importance in food security in northern Ghana (Dawud *et al.*, 2017). Although this crop is indigenous and exceptionally adapted to the region, pearl millet yields are generally less than 1 ton per hectare (FAOSTAT, 2016), below yields of other major cereal crops. Factors responsible for this low yields include low soil fertility, low inputs and heavy infestation by parasitic weed *Striga hermonthica* (Del.) Benth (Fadelmola *et al.*, 2014; Dawud *et al.*, 2017).

*S. hermonthica* is a major biotic problem to pearl millet cultivation particularly in northern Ghana (Ayman *et al.*, 2014; Dawud *et al.*, 2017). In the Sudan savannah, *S. hermonthica* infestation appears to be spreading and it is gradually becoming a growing pandemic and a problem to subsistence farmers with small land holdings (Pennisi, 2010). *Striga hermonthica* can cause yield loss ranging from 20 to 100% when susceptible varieties are grown (Parker, 2012). Farmers sometimes are forced to abandon their land due to high infestation of the parasitic weed *S. hermonthica* (Atera *et al.*, 2012). *S. hermonthica* is observed in most pearl millet growing areas of northern Ghana.



Control of *S. hermonthica* has become a difficult task given the seed production rate of 10,000 to 100,000 seeds per plant (Ikie *et al.*, 2006), the longevity of the seeds in the seed bank (Ejeta and Gressel, 2007). Abunyewa *et al.* (2003) recorded an average count of 9384 plants m<sup>-2</sup> on recultivated soil in the Sudan savannah area of Ghana after fallowing. Inherent low soil fertility and mono cropping have increased the *S. hermonthica* seed bank and infestation. Recommended methods of managing *S. hermonthica* control methods such as N application, use of trap crops, chemicals, cultural, use of resistant/tolerant varieties and biological control have not been adequately effective in managing the weed (Lagoke *et al.*, 1988).

Intercropping with legumes that induce suicidal germination of *Striga* has also been practiced, but reduction in infestation has been very low compared to seed bank. All the above challenges coupled by the fact that *S. hermonthica* emerges above the soil surface when it has already done extensive damage to a crop indicate the need to synergise *Striga* management technologies for a sustainable yield increase. Farmers have attempted to intercrop *Striga* tolerant millet varieties released by Savanna Agricultural Research Institute (SARI) with cowpea, but there is little information on its efficacy in reducing *Striga* infestation, as well as increased yield and economic productivity. Also, these genotypes were not commonly screened under *S. hermonthica* susceptible areas in Sudan savannah region of Ghana.

# **1.2 Justification**

Several potential management strategies, including physical, cultural, chemical and biological, have been established against the parasitic weed. However, these practices only have a restricted effect on managing *S. hermonthica* and no single control



technique is available today that can efficiently resolve this issue. Intercropping of *Striga* tolerant pearl millet and cowpea can serve as a means of maximizing the use of limited farm land; improve food security of farmers because higher yields can be obtained. Intercropping millet and cowpea can suppress the germination of *S. hermonthica* weeds, improve soil fertility, reduce the level of inorganic fertilizer requirement and reduce *Striga* seed bank (Sunda, 2014).

Using host plant resistance is considered to be the most economically feasible and sustainable approach to minimize the effects of the *S. hermonthica* weed (Badu-Apraku *et al.*, 2007). New *Striga* tolerant varieties of pearl millet bred and released by Savannah Agriculture Research Institute (SARI) Tamale-Ghana can be used in management of *Striga* seed bank and infestation.

The potentials of cereal/legume intercropping and rotation to manage *S. hermonthica* infestation in cereal crops have been demonstrated under controlled conditions (Mbwaga, 2001). There is the need to intercrop *Striga* tolerant pearl millet with cowpea on a naturally infested field. Information on *Striga* tolerant pearl millet intercrop with cowpea is an important requisite for developing effective control protocol for *S. hermonthica*. The study was therefore undertaken with the following main and specific objectives:

## 1.3 Main objective:

To evaluate the effects of intercropping pearl millet and cowpea on *S. hermonthica* management, yield components and grain yield.



# **1.3.1 Specific objectives were to:**

- 1. Evaluate four improved *Striga* tolerant pearl millet varieties in terms of yield components and grain yield,
- 2. Evaluate the performance of four varieties of pearl millet intercropped with cowpea in different cropping patterns in terms of yield components and grain yield,
- 3. Determine the most effective cropping pattern in pearl millet-cowpea intercrop for the control of *S. hermonthica* and reduction of *Striga* seed soil bank,
- 4. Determine the effect of pearl millet-cowpea cropping system on soil physicochemical properties.



#### **CHAPTER TWO**

## 2.0 LITERATURE REVIEW

## 2.1 Pearl millet botany and morphology

Pearl millet (*Pennisetum glaucum*, (L.) R. Brown) is a member of the poaceae family with a relatively small diploid chromosome (2n=2x=14) and a deoxyribonucleic acid content (DNA) of 1 C 2.36 pg (Martel *et al.*, 1997). It is an extremely outcrossing species, with an outcrossing of more than 80% (Debieu *et al.*, 2017). As an open pollinated crop, pearl millets are extremely heterogeneous and therefore morphologically more feasible than single cross hybrid pearl millets (Rai *et al.*, 2009). Domestication of pearl millet started from the wild species, *Pennisetum glaucum* sub species *monodii* around northeast Mali to Lake Chad (Manning *et al.*, 2011). Burgarella *et al.* (2018) reported its origin to be Western Sahara by providing evidence of gene flow from wild to cultivated types.

Pearl millet is hardy cereals with high tillering capacity to enable it withstand harsh environmental conditions in regions where it is cultivated. It performs better than other cereals on saline and acidic soils where other cereal crops cannot produce seed (Jukanti *et al.*, 2016). Andrews *et al.* (1993) reported that pearl millet is a highly tillering, cross pollinated species with a perfect flower on each head. Numbers of tillers varies considerably in different varieties and are primarily from basal nodes. Plant height, panicle length, seed size and seed colour of pearl millet depends on the varieties and the condition of the environments (Syngentafoundation, 2005).



#### 2.2 Importance and uses of pearl millet

Locally known as "Naara," pearl millet is a very nutritious cereal. Globally, pearl millet is cultivated on an area of 34.6 million hectares with an annual production of 28.8 million tonnes, according to the Food and Agriculture Organization (2005). It is the main source of energy, protein, vitamins and minerals in the areas in which they are produced for millions of people. According to Alhassan (2017), pearl millet usually contain between 9 and 13 percent protein, with large variations between cultivars ranging from 6 to 21 percent. The calories in pearl millet are more than wheat, likely due to its 5% greater oil content, of which 50% are polyunsaturated fatty acids. It is rich in calcium, potassium, magnesium, iron, zinc, manganese, riboflavin, thiamine, niacin, lysine, and tryptophan (ICRISAT, 2013).

Pearl millet grains are gluten-free and retain their alkaline properties after cooking, making it ideal for people with allergies to gluten (ICRISAT, 2013). Pearl millet grain is used as starch in the alcohol industry for various industrial uses. It has a very elevated dietary importance for poultry and animal feed. Other uses of pearl millet grains show their elevated health food, bakery and poultry feed and brewing potential. Pearl millet is grown purposely as food crop in Ghana with the stalks used diversely as fodder, material for roofing and fencing or source of saltpeter for cooking local food (Asungre, 2014). It can also be harvested as a hay crop. Pearl millet is a short day cereal crop that flowers earlier when the day lengths are short (Clerget *et al.*, 2007) and long photoperiod delays floral initiation (Uzoma *et al.*, 2010). According to Taylor (2006), pearl millet is very significant towards the achievement and maintenance of food security in Africa. Similar report was made by FAO (2008) that



small grains are the best resort to avoiding chronic food shortages in the rural communities within the Sub-Saharan region due to their high levels of adaptability to conditions within the African terrain.

Pearl millet is more tolerant to drought (Nouri *et al.*, 2003) and low soil fertility than sorghum. New pearl milet varieties may reduce the possibility of zero yields (Alumira and Rusike, 2005). They can therefore make an important contribution to household food security in years of drought. Pearl millet crop is mostly grown as a rain fed monsoon crop during the rainy season and also, to a limited extent, as an irrigated summer season crop. It is often grown in rotation with sorghum, groundnut, cotton, foxtail millet, finger millet, and rice (Alumira and Rusike, 2005). Pearl millet can be followed by horse gram in the same year if it is sown in early May. The following rotations may be pearl millet-cotton-sorghum or pearl millet-sorghum-cotton in areas where sorghum and cotton are cultivated. In northern Ghana which is characterized by hot, dry conditions and infertile soils with low water holding capacity, pearl millet has the ability to produce grain yield where other crops generally fail completely, making it a preferred crop to start with immediately the rains set in (CGIAR, 1996). The pearl millet's aforementioned features make it meet most of its producers ' nutrient needs, which are considered poor and deprived peasant farmers.



#### 2.3 Climate change and conservation of pearl millet

The main constraints for farmers living in semi-arid and arid tropicis are yield instability, the risk of crop failure and food insecurity. These constraints result from unreliable and erratic cropping season rainfall (Kasei, 2001). Boyer (1982) found genetic factors associated in plant response to drought stress, which is very important and vital for breeding plants. According to him, draught is a major limiting factor for agriculture and usually leads to crop yields being reduced.

As a result of global warming and greenhouse gas emissions, the world has experienced rising climatic conditions (Akromah, 2012). Efficient observation of species and genes does not support these situations, but rather serves to erosion of fastened genes and extinction of species. A significant north-south gradient characterizes the West African rainfall. This is a very profound gradient with broad differences of 15 to 30 percent over a brief interval owing mainly to the Inter Tropical Convergence Zone movement (Andre, 2008). The drier climate, accompanied by adverse effects on plant genetic resources, mostly cereals such as pearl millet, is the result of Western Africa's Southward advance of the Sahara desert (Akromah, 2012). The food basket is adversely affected by climate change in the sub-region of West Africa. The average yields pearl millet in situations like this and sorghum becomes relatively unstable over the years.

Ghana is equally experiencing the impact of climate change and this has called for the need to rethink agricultural strategies used. Kasei (2001) reported that the Sudan savanna zone of Ghana, although experiencing high annual rainfall figures of between 900-1120 mm, is seriously affected by annual water loss through evapotranspiration



with a high occurrence of site-specific drought spells and soils that possess poor water holding capacity. Smallholder cereal crops exist extensively in sahelian West Africa where the average cultivation of cereal grain is 80 percent with an average growing period of 100-150 days in order to withstand these poor growing situations as well as the food deficit (Andre, 2008). Mangat (1992) reported that pearl millet performance was largely influenced by interactions between the environment and genetype. Therefore, variations in the Sudan and Sahel sub-region's micro-climates are expected to have a significant impact on major yield components of the cereal crop as well as its distribution in the growing regions of Ghana and West Africa as a whole.

# 2.4 Biotic constraints for pearl millet production

Major biotic constraints to pearl millet production include pests, diseases (*Heliochelius albipunctuella*), low yielding potential of local varieties, grain eating birds and parasitic weeds (*Striga hermonthica*) (Soler *et al.*, 2008; Spencer and Sivakumar, 1987). According the Syngenta Foundation for Sustainable Agriculture (2005), Downy mildew, *Striga*, smut, erygot and rust are the deterrents to pearl millet production, with the first two being by far the most important. Mignounna *et al.* (2013) reported that *Striga hermonthica* (i.e., witchweed) threatens the livelihood of 300 million people and causes annual yield losses estimated at \$7 billion. More than 17 countries in West, Central and Southern Africa are highly infested and complete crop losses are common in these areas (Lagoke *et al.*, 1991). In Mali, Konate (1986) reported that *Striga threatens* the major food crops (millet, sorghum, maize and cowpea) with field infestation, varying from 1 to 80% and yield losses varying between 25 to 100%. *Striga hermonthica* is a hemi-parasitic weed of millet and



sorghum. The weed is an obligate parasite, implying that it will only germinate if triggered by the presence of host roots (or other sources that produce the chemical stimulants that stimulate germination) and it only completes its cycle and produce seed if attached to a host.

## 2.5 The genus and life cycle of Striga hermonthica

The most important parasitic seed plant in Africa belongs to the *Striga* genus of the Scrophulariaceae family. Members of this genus are obligatory annual hemiparasites; a host is required to finish their life cycle (Musselman, 1987). Although 30 or more *Striga* species have been mentioned, only five (5) are presently of economic importance in Africa (Ramaiah *et al.*, 1983). Their economic utility order in Africa is as follows; *S. hermonthica* Benth, (Del.) Kuntze, *S. asiatica* (L.) Kuntze, *S. gesneriodes* (Willd.), *S. aspera* (Willd.) Benth and *S. forbesii* Benth. All apart from *S. gesneriodes* are obligate parasites of cereal grains such as maize, sorghum, pearl millet and rice. Cowpea and other wild legumes are host for *S. gesneriodes*. Regardless of the host parasite combination, the life cycles and symptoms of *Striga* parasitism are basically the same although there are some few differences. Below is a generalized life cycle of *Striga* (as shown in Fig. 1.).



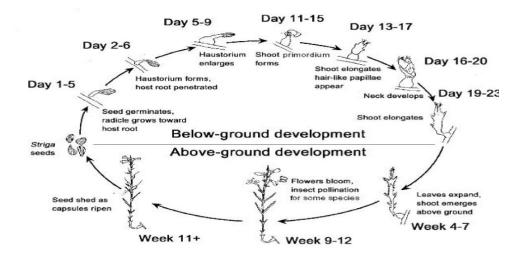


Figure 1: A generalised life cycle of witch weed, Striga spp.

Source: Striga Research methods (Berner, 1997)

*Striga hermonthica* is an obligate parasite and hence modulates its growth habit to correspond with its host life cycle (Ejeta and Gressel, 2007). Germination of the weed follows in response to chemicals exuded by the host crops. For parasitic attachment, whether initiation of germination or haustorial needs to occur very close to the host roots. *Striag hermonthica* seeds undergo through a period of dormancy and cannot sprout in the season in which they are produced. This is because of the after ripening requirement, which limits newly mature *Striga hermonthica* seed from germinating too late in the season, when hosts capable of helping a parasite weed to maturity are (Ejeta and Gressel, 2007). *Striga hermonthica* produces between 50,000 and 200,000 seeds per fully mature plants which stays dormant in the soil up to 20 yearst (AATF, 2006). These seeds are small and therefore have limited energy reserves. These conditions will make a sprouted *Striga hermonthica* to live in a free-livng state for only a short day because it must solely depend upon its tiny seed reserves. The weed will therefore need to attach to the host for survival.



There has been the problem with *S. hermonthica* in the field of farmers within Lake Victoria Basin and Western Kenya since 1936 (Ndwiga *et al.*, 2013). Ninety five percent (95%) of the continents *S. hermonthica*-infested fields are in fifteen countries of Eastern, Southern and West Africa (Ndwiga *et al.*, 2013). Farmers and various organizations using both traditional and conventional single stop gap *Striga* management efforts have tried to eradicate *Striga*, but the weed still pose a challenge. *S. hermonthica* life cycle showing host parasite interaction (Fig. 2).

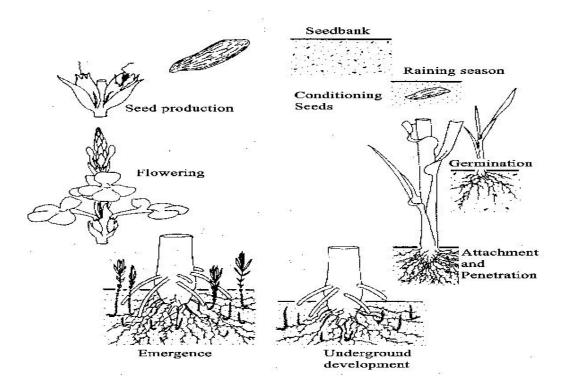


Figure 2: Striga in Pearl millet

Source: Striga Research Methods (Berner, 1997)

# 2.6 Origin, distribution and host range of Striga

"Witchweed" is a trivial name for *Striga hermonthica* because it attaches itself to the roots of the host and thus deprives the host plant of water and nutrients. *S*.



*hermonthica* belongs to the family of Orobanchaceae (Matusova *et al.*, 2005). More than 50 nations have recorded economically significant *Striga* species, particularly East and West Africa and Asia (Aly, 2007). In northern Africa and entends from Ethiopia and Sudan to Namibia, *Striga hermonthica* are very common (Gethi and Smith, 2004).

In Africa, Nigeria, Sudan, Mali, Burkina Faso and Ethiopia are heavily affected countries by *S. hermonthica* (AATF, 2011). Apart from cereals, its attacks varied of the wild grasses due to its wider host ranged. Maize (*Zea mays* L.), sorghum (*Sorghum bicolor* L.), pearl millets (*Pennisetum glaucum* L.), sugarcane (*Saccharum officinarum* L.) and rice (*Oryza sativa* L.) are the parasite-connected local crops in the African savanna (Babiker, 2007). Nubian hills of Sudan and Semien mountains of Ethiopia are known to be where *Striga hermonthica* and *Striga asiatica* originated (Ejeta and Gressel, 2007).

Over the years, *Striga* has spread through man's operations to other areas of sub-Saharan Africa. Nine (9) *Striga* speceis, including *Striga hermonthica*, *Striga asiatica* and *Striga gesneriodes*, have been discovered. *Striga hermonthica* is the most dangerous and commond especially in densely populated regions (MacOpiyo *et al.*, 2010) where it is located.

## 2.7 Striga economic importance

Infestation of *Striga* leads the agricultural economy of Africa to lose 30% to 50% on its productive soil (Amudavi *et al.*, 2007; Hearne, 2009). A study undertaken in 30 communities in Bono State, Northern Nigeria, showed that farmers ranked *Striga* 



infestation as the top priority challenge combined with low soil fertility for crop cultivation (Dugji *et al.*, 2006). Other investigations (Weber *et al.*, 1995) indicated *S. hermonthica* as a severe issue in Nigeria's Guinea savanna and yield losses ranged from 10% to 100%. A study of 83 farmers showed that *S. hermonthica* infested 73 percent of farms (woomer and savala, 2009) in Western Kenya.

In Kenya, average yield losses due to *Striga* are 1.15, 1.10 and 0.99 tonnes ha<sup>-1</sup> for corn, sorghum and pearl millet, respectively (MacOpiyo *et al.*, 2010). However, in some fields with elevated *Striga* densities, the harm can reach up to 2.8 tonnes per hectare in corn and sorghum (Andersson and Halvarsson, 2011). This is an evidence of about 39.6 kg per capita maize loss, about 20 percent of the annual food requirement of a typical person. This is a clear indication of the consequences of *Striga* infections making smallholder fears helpless and often confused. It needs innovative and focused action to help them recover their soil's health in order to overcome this agricultural scourge.

## 2.8 Striga hermonthica control Methods

#### 2.8.1 Methods of mechanical and cultural control

Several cultural methods, such as hand weeding, plant rotation, intercropping and fertilizer use, have been suggested for *Striga hermonthica* control (Ransom, 2000; Oswald and Ransom, 2001; Udom *et al.*, 2007; Jamil *et al.*, 2011) to decrease *S. hermonthica* seed production. Many of the traditional control strategies are still in vogue, including crop rotation, intercropping, trap and catch cropping, hand pulling, and fertilization according to Babiker (2007). Some of these techniques enhance soil



fertility, stimulate host growth, but also adversely affect germination, attachment and subsequent development of *S. hermonthica* juvenile weeds (Fasill and Vrkleiji 2007). This approach, however, has only limited success for smallholder farmers, largely due to socio-economic and financial challenges.

#### 2.8.1.1 Crop rotation practice on *Striga hermonthica* management

It is a low cost technology and solves the problem of poor soil fertility and infestation by S. hermonthica. Crop rotation together with non-host has proven to disrupt production of S. hermonthica that leads to a reduction of the weeds. Cereal-legume rotation has been discovered to decrease S. hermonthia infestation by 35% after a year and by 76% two years after rotational legumes (Kureh et al., 2006). In reducing S. hermonthica infestation, soybean was more effective and also produced higher grain yield of maize than in cowpea in Guinea savanna zone of Nigeria (Kureh et al., 2006). With dwindling farm sizes, crop rotation is becoming less feasible because of the increasing demand for land to produce the cereals and where rotations are made, it hardly surpasses the three years required for rotation to be effective in controlling S. hermonthica (Parker and Riches, 1993). This method offers advantages to small holder farmers in terms of crop diversity and risk avoidance, but this has led to low maize reserves and widespread incidences of pests and diseases. This is because smallholder farmers depend on cereals as their primary source of food and rotation during certain instances when the legumes are cultivated would not allow them to grow the cereals. This would lead to a reduction in cereal grain reserves from the previous season.

The potential for adoption of the technique rely on whether the break plant is a high value crop that fits into the cropping system. It also relies on whether the seeds for the



break crop are widely available. If neighbors do not adopt the system, its effectiveness becomes limited. For pests and diseases, mono-cropping during one season would lead to the advance of a particular pest or disease, and if there is an epidemic, the probability of total crop failure is high. A common practice with most small holder farmers in Kenya, however, is intercropping maize with legumes so that the farmers can have yields from both. Crop rotation is therefore not a feasible venture when used alone.

## 2.8.1.2 Intercropping practice on Striga hermonthica management

Intercropping is the agricultural practice of producing two or more plants simultaneously in the same space with the aim of matching crop demand efficiently with the available growth resources and labor (Lithourgids *et al.*, 2011). The traditional advantage of intercropping is the production of higher yield on a piece of land by ensuring more efficient use of the available growth resources using a mixture of crops of varied rooting ability, canopy structure, height and nutrient requirements based on the complementary utilization of growth resources by the component crops (Lithourgids *et al.*, 2011). Oshwald *et al.* (2002) assessed *S. hermonthica* control ability of varied legume: cowpeas, soybeans, Bambara and groundnuts in Western Kenya. This was done in varied planting patterns with maize. The results led to a conclusion that though *S. hermonthica* numbers were decreased by the intercrops, if *S. hermonthica* was not uprooted before seed dispersal in a planting season, the season to season reduction in *S. hermonthica* numbers was significant.

Some cultivars of cowpea, soyabean and groundnut have however proven to have managed *S. hermonthica* to some extent through a combination of mechanisms. The



strategies range from induction of suicidal germination of *S. hermonthica* seeds, nitrogen fixation and smothering effect (Sunda, 2014). In Ethiopia, Reda *et al.* (2005) found no significant variation between 10 varied legunes intercrop sorghum in the control of *S. hermonthica*. The *S. hermonthica* control was not different when the legume intercrops were compared to each other. Intercropping different legumes together with maize and sorghum, green leaf and crotalaria indicated some promise as a suitable component of an integrated *S. hermonthica* management strategy for smallholder farmers, but this would require to be combined with other cultural practices such as hand weeding and uprooting of the emerged *S. hermonthica* to avoid replacement of *S. hermonthica* seed bank (Khan *et al.*, 2007).

In conventional intercrops, competition for light by crops significantly contributes to lower yields (Mukhwama *et al.*, 2002). Intercropping disrupts pest cycle and improves opportunities for symbiotic nitrogen fixation (Woomer *et al.*, 2004). Maize intercrop with beans with two rows of maize and two rows of beans has led to increased yield in maize significantly by 51.2 and 61.4 percent respectively over farmers own practice and intercropping with one row of beans only (Ariga and Berner, 2001). Legumes intercropped with sorghum have proved to reduce *S. hermonthica* infestation in Nigeria, although sorghum yields were not significantly improved (Gworgwor, 2002). The use of *S. hermonthica* tolerant pearl intercrop with cowpea can thus lead to an increase in both cereals and legumes yields while reducing *S. hermonthica* infestation.

# 2.8.1.3 Hand pulling

Hand pulling is done through the normal weeding process that involves uprooting the *S. hermonthica* by hand. Hand pulling of *S. hermonthica* has been shown to reduce its



infestation, but only if done before seed set, (Parker and Riches, 1993). The method is however time consuming and labour intensive (Khan *et al.*, 2003). Due to high costs of labour in continuously hand pulling of *S. hermonthica*, it appropriate that hand pulling should not start until 2-3 weeks after *S. hermonthica* starts to flower to remedy seedling (Parker and Riches, 1993). It is also only effective in reducing the weed infestation during preceding seasons since most of the harmed by *S. hermonthica* exists before the weed germinates from the ground. *S. hermonthica* also continues to mature in the field after maize has been harvested (Woomer and Savala, 2008), which is a time when hand weeding is not done. This therefore leads to further flowering and shedding of seeds which increases the *S. hermonthica* seed soil bank.

## 2.8.1.4 Fertilizer application on Striga hermonthica management

*S. hermonthica* is more favor in less fertile soil, a system that would improve soil fertility to increase yield as well as reduce *S. hermonthica* infestation will be also of double advantage. *S. hermonthica* infestation decreased with increasing soil organic matter and organic matter content seemed to be the main important factor which preserved the fertility of the soil (Vogt and Honisch, 1991). The use of crop residues and organic manure has been an effective preventive strategy against *S. hermonthica*. Soil micro-organisms thrive well in a medium high in organic matter, organic or inorganic soil enhancements may increase soil suppressiveness to *S. hermonthica*, and also enhance soil conditions to maximize yield of subsequent cereal.

According to Hess and Ejeta (1987) the application of N using urea recorded a reduction of 55-82% in *Striga hermonthica* numbers and weight. Mumera and Below (1993) also indicated that N fertilisers changes the assimilation partitioning in favor of



the ear and maximized maize yield and decraesd *S. hermonthica* number by 64%. There was significantly reduction in Striga hermonthica infestation of 120 kg N ha<sup>-1</sup> in the early variety of maize and 60 and 120 kg N ha<sup>-1</sup> in late varieties. During conditioning, the nitrogenous compound fertilizer with urea considerably suppressed the germination of *S. hermonthica* when appied (Dzomeku and Murdock, 2007). The sprouting of *S. hermonthica* seed is associated with the production of germination stimulants by host crops. The secretion mainly relies upon the nutrient status of the soil (Jamil *et al.*, 2011). It has been demonstrated that lack of N and P, host crops produce high quantities of germination stimulants into the rhizosphere, while adequate provision of N and P decrease this production (Lopez-Raez *et al.*, 2008; Jamil *et al.*, 2011). Research studies indicated that the effect of N was much less than the effect of P on strigolactones secretion. As diammonium phosphate (DAP) fertilizer contains 18% N and 46% P<sub>2</sub>O<sub>5</sub>, high availability of P in diammonium phosphate (DAP) might lead to low production of strigolactones. However, direct suppressing effect of N on *S. hermonthica* cannot be ignored (Simier *et al.*, 2006).

### 2.8.1.5 Trap and catch crops

Trap crops result in suicidal germination of the parasitic weed, which reduces the seed soil bank. According to Carsky *et al.* (2000) and Schulz *et al.* (2003) varieties of some legumes such as cowpea, soybean and groundnut have the aability to cause suicidal germinatin of *S. hermonthica* and subsequently improve soil fertility. The use of trap plants such as soybean also causes suicidal germination of *S. hermonthica* seedlings that do not eventually attack soybean; the *S. hermonthica* is ploughed off before



flowers start, thus decreasing the amount of *S. hermonthica* seeds in the soil (Umba *et al.*, 1999).

In International Institute of Tropical Agriculture (IITA), 40 genetypes of soybeans were screened for their ability to stimulate *S. hermonthica* seeds germination using the cut roots soybean plants. The results indicated significant difference among the soybean genotypes in their ability to induce seed germination. Hess and Dodo (2003) also found that the use of leguminous trap crops that include varieties of groundnut (*Arachis hypogaea*), soybean (Glycine max), cowpea (*Vigna unguiculata*), and sesame (*Sesamum indicum*) stimulate the suicidal germination of *Striga* is another technology to control *Striga*. De Groote et al. (2010) found that soybean triggers suicidal germination of *Striga* and reduces the *Striga* seed bank in the soil when intercropped with maize.

#### 2.8.2 Biological control

Biological control refers to the intensional ues of microbial organisms to supresse, decrease, or removes a pest poplation (Boyetchko, 1999). Biological methods of control comprise herbivorous insects, micro-organisms and smother plants (Sauerborn and Kroschel, 1996). These control agents can be used to manage several pests, including *Striga* weed.

# 2.8.3 Chemical control

Herbicides, fumigants (e.g. methyl bromide) and germination stimulants (e.g. ethylene) are chemicals that have been reported as a means of controlling *Striga* (Egley *et al.*, 1990). The herbicides ' control capacity is due to their relatively long



rhizosphere persistence. Multi-location testing also indicated that this herbicide provided excellent early season control of both *Striga hermonthica* and *Striga asiatica* and was able to maximize yiled 3 to 4 folds in heavily infested areas (Kanampiu *et al.*, 2003). Simple herbicides can efficiently killed *Striga* emerged plants. However, much harm is done by the whole parasitic young plants before *Striga* emergence, so such herbicide treatments do not necessarily decrease yield losses. Accordingly, the major control strategy is to reduce the *Striga* seed bank in the soil by inducing the seeds to germinate without host crops (Hesammi, 2013).

#### 2.9 Cropping systems in Ghana

Common cropping systems include monocropping, crop rotation, relay cropping, mixed cropping and inter-cropping. Among these cropping systems, the one that receives much attention as far as research is concerned is intercropping (Abdul-Rahaman, 2010). Row configurations in an intercrop system change the amount of light transmission to lower plant layers and affect the species' competition for water, light and nutrients.

#### 2.10 Factors that influence intercropping systems of cereal-legumes

According to Brintha and Seran (2009), several elements of the effective intercropping scheme need to be taken into consideration before and during the production phase. For example, the capacity of the intercropping scheme for cereal-legume to supply nitrogen relies on plant density, plant species, nutrients and light interception (Francis, 1989). The choice of compactible crops, however, is based on crop habit, soil, light and water and fertilizer use (Brintha ansd Seran, 2009).



#### 2.10.1 Maturity of the crops

The largest complementaryeffects and biggest yield advantages exist when the component plants have varied growing periods so make their ultimate demands on resources at different period (Ofori and Stern, 1987). Hence, crops which mature at different periods thus separating their times of maximum demand tonutrients and moisture aerial space and light could be suitable intercropped (1977). For example, Reddy and Reddi (2007) showed that, in maize/greengram intercropping system, maximum light demand for maize was around 60 days after planting, while greengrm was ready to harvest.

# 2.10.2 Compactible crops

Selection of the right crop combination is very crucial in intercropping systems because of the fact that crop competition could be reduced not only by spatial configuration, but also combining those plants best able to exploit soil nutrients (Fisher, 1977). Cereal-legume intercropping may be valuable as component plants use different nitrogen sources (Benites *et al.*, 1993), which is scarce in most soils in South Saharan Africa's small-scale farms (Mugwe *et al.*, 2011). The cereal may be more competitive than the N mineral legume in the soil, but if efficient rhizobium lines are present in the soil, the legume may symbiotically fix nitrogen. However, some combinations have adverse effects on the parts of the plant under the intercropping scheme. For example, when intercropped with maize, Mucuna (*Mucuna utilis*) was discovered to reduce maize yields, while cowpea and greengram had much less impact on maize and were tolerant of corn shade (Agboola and Fayemi, 1971). Intercrop



maize-bean is commonly found in eastern Africa, while maize is intercropped with cowpeas, groundnuts and Bambara nuts in southern Africa (Odendo *et al.*, 2011).

#### 2.10.3 Time of planting

Several studies have shown the effects of planting time on intercrop component performance. For example, Mongi *et al.* (1976) showed better yield from cowpea planting and maize at the same time. Barbosae *et al.* (2008) indicated that intercropping maize with cowpea provides intermediate results; especially when done early, showing that cowpea controls weeds to some point. Addo-Quaye *et al.* (2011) found that maize planted simultaneously with soybean or bean soybean had significantly higher leaf area index values, growth rate of plant crops and net assimilation rate compared to later

# 2.11 Benefits of intercropping systems

Most researchers maintain that intercropping is particularly important for smallholder farmers in the tropics ' low-input / high-risk environment (Willey *et al.*, 1983; Fujita and Ofosu-badu, 1996). Intercropping cereal-legume is widespread among smallholder farmers due to their potential to cope with soil erosion and poor soil fertility levels. Flexibility, profit, risk reduction against total crop failure, soil fertility enhancement and soil conservation, weed control and nutrient balance are the main reasons why smallholder farmers practice intercrop (Shetty *et al.*, 1995). Other advantages of intercropping include profit maximization and less fixed land costs as a result of a second crop in the same field, according to Thobatsi (2009). Furthermore, intercropping can provide higher yields than sole crop yields, higher yield stability, efficient use of soil nutrients, effective weed control, guaranteed against total crop



failure, improved cultivar quality and cereals as a single crop also require a larger area of land to provide the same yield as cereals in an intercropping system (Viljoen and Allemann 1996).

#### 2.11.1 Water use efficiency

Water availability is one of the key variables in estimating productivity in intercropping processes for cereals and legumes. Improving the effectiveness of water use in these systems results in maximizing the use of other resources (Hook and Gascho, 1988), and the preservation of water has been recognized because of the early elevated index of leaf areas (Ogindo and Walker, 2005). The most important in terms of production and water effectiveness was the ongoing pearl millet/forage legume intercrp (Garba and Renard, 1991). Hulugalle and Lal (1986) discovered that in maize-cowpea intercrop water use effectiveness was greater than in sole crops, unless soil water was restricted. Under water-limiting situations, however, water-use efficiency in the intercrop compared to sole cereal may lead to greater returned growth and lower yields (Ofori and Stern, 1987).

#### 2.11.2 Nutrient use efficiency

Maximized absorption of nutrients in intercropping structures can happen both spatially and temporally. Spatial nutrient uptake can be maximized by raising root mass, whereas temporal nutrient uptake advantages result when the intercropping system plans have the greatest nutrient requirements at distinct times (Anders *et al.*, 1996). Moreover, if the species have different rooting and uptake patterns, such as intercrop cereal-legume, it may result in more efficient use of available nutrients and higher uptake of nitrogen in intercrop compared to single crops (Fujita and Ofosu-



Badu, 1996). On the other side, when cultivating a single species, all roots tend to compete with each other as they are all comparable in orientation and under the ground (Brintha and Seran, 2009). Several researches beyond the South Saharan Africa region have shown the relative effectiveness of intercrops to monocrops. For instance, Vsterager, Neilsen and Hogh-Jensen (2008) indicated that intercropping maize-cowpea is beneficial on soils that lack nitrogen. Dahmardeh, Ghabari, Syahsan and ramrod (2010) discovered that intercrop corn and cowpea maximize the amount of nitrogen, nutrients and potassium in comparison with tosole corn plants. The beneficial effects of intercropping on cereal grains, however, can also accelerate the depletion of soil nutrients, particularly for phosphorus, due to increased use of soil nutrients and greater removal by harvested crops (Mucheru-Muna et al., 2010). According to Chalka and Nepalia (2006), intercropped corn with soybean has resulted in considerably reduced depletion of nitrogen, phosphorus and potassium and higher absorption of N. Recent efforts to replace soil fertility in Africa have been made to introduce legume as an intercrop and/or in rotation to reduce the use of internal inputs (Sanginga and Woomer, 2009).

#### 2.11.3 Radiation use efficiency

The total system light interception is estimated by crop geometry and foliage design (Trenbath, 1983). Intercropping between elevated and low canopy plants is intended to enhance light interception and thus boost the output of smaller plants needs that they be sown once between adequately broader taller rows (Brintha and Seran, 2009). Total quality of light interception and effectiveness are the two main variables that influence yield in relation to incident radiation in the intercropping scheme (Keating and



Carberry 1993). For instance, in corn and bean intercropping, Tsubo and Walker (2003) discovered that intercepted radiation was higher than monocrops. According to Tsubo and Walker (2003), intercropped maize bean has radiation efficiency 77 percent higher than sole cropped beans. Intercropping maize and soybean has improved radiation use over the sole crops (Keating and Carberry, 1993). Other research outside the region of South Saharan Africa showed similar results (Reddy *et al.*, 1980).

#### 2.11.4 Weed control

In general, traditional intercropping systems were believed to be better than monocrops in controlling weeds, pests and diseases, but it should be noted that intercropping is an almost infinitely variable and often complicated system in which adverse effects can also occur. Weed growth depends on the competition effect of the whole crop community, which relies heavily on the competitive abilities of the component crops and their respective plant population in intercropping (Willey *et al.*, 1983). For instance, Khan *et al.* (2002) noted that cereals and cowpea intercrop considerably decreased *Striga* infestation. This was due to the cowpea soil cover creating unfavorable circumstances for the germination of *Striga* (Mbwaga *et al.*, 2001). Intercrop of maize and beans reduced dry weed weight by 50-66% when established at a plant density of 222,000 plants per hectare for beans equivalent to 33% of the maize density of 37,000 plants per hectare (Mashingaidze, 2004). Similar results were reported by other studies using intercropping systems as an integrated weed management strategy (Caporali *et al.*, 1998)



#### 2.12.5 Pests and diseases

In the case of pests and diseases, the significant impact is that one crop may create a barrier to the spread of the pest or disease of the other plant (Willey *et al.*, 1983). Brown (1935) quoted by Brintha and Seran (2009) stated that the infestation of bud worms in sole maize crops was greater than that of soybean intercropped maize. Sekamatte *et al.* (2003) discovered soybean and groundnut to be more helpful than common beans in suppressing termite.

#### 2.11.6 Erosion control

Soil erosion is controlled by preventing rain drops from hitting sposed or bare soil where they tend to seal surface pores, restricting water from entering soil and maximizing surface run-off through intercropping systems (Brintha and Seran, 2009). Cowpea acts as a cover crop in the maize and cowpea intercropping system and minimizes the effect of soil erosion as compared to the maize-bean system (Kariaga, 2004). Reddy and Reddi (2007) reported that in the intercrops of taller cereal crops with short legume crops, taller crops act as wind barriers for short plants. Similar studies showed that run-off in the intercropping system of sorghum and cowpea decreased by 20-30 percent compared to sorghum monocrops and by 45-55 percent compared to sole cowpea crops (Zougmore *et al.*, 2000).

#### 2.12 Land equivalent ratio or land productivity

Land equivalent ratio (LER) is described as the complete land area required for singlecropping returns to intercropping yields (Mead and Willey, 1980). It is an indication of the efficiency of intercropping compared to sole cropping with the significance of



unity to be the critical for using environmental resources. When LER is greater than 1 (one), the intercropping favors species development and yield, but where the LER is less than 1 (one) the intercropping has a negative effect on crop development and yield (Willey, 1979; Willey *et al.*, 1980).

Asynchronous resource requirements ensure that the late maturing plant can recover from potential harm created by the early maturing plant element and the accessible resources. For example, radiation capture over time until the end of the growing season is used carefully (Keating and Carberry, 1993). On the other hand, when the component crops have the same growth habits and durations, their maximum growth factor requirements usually occur at the same time. The land use efficiency measured by relative yields increased with increasing maize population. Planting cassava and maize in the same row, in interrow and in alternate row arrangements had no significant effect on maize nor on cassava root yields, the earliness of maize maturity notwithstanding. Due to a compensatory relationship in the yields of cassava and maize interroppings, the choice of an appropriate maize variety and maize intercropping system will rely on the relative importance to a farmer of the two crops (Ezumah et al., 1999). Muoneke et al. (2007) indicated that the intercropping system's productivity showed a yield advantage of 2-63 percent as shown by a land equivalent ratio of 1.02-1.63, an indication of maximum land resource utilization by cultivating the crops together. Dahmardeh et al. (2009) recorded a land equivalent ratio of 2.26 for cowpea intercropped maize. Such elevated productivity acquired through intercropping can only be achieved if the morphological characteristics of the two crops are highly complementary and diverse ecological niches are used, resulting in



more effective use of resources (Willey, 1979). Study conducted by Ezeibekwa (2009) indicated that groundnut and poultry maure introduced into cassava and maize intercropping system, led in maximsed crop productivity proved by high land equivalent ratios. Some studies reported gains in productivity involving legumes.



#### **CHAPTER THREE**

#### **3.0 MATERIALS AND METHODS**

#### **3.1 Experimental site**

During the 2018 rain fed cropping season, field experiment was conducted at Natugnia-Sirigu in the Kassena-Nankana East District of the Upper East Region of Ghana. The experimental site is situated on latitude  $10^0$  45' N and Longitude  $01^0$  06' W. The vegetation of the site is grassland regrowth with short trees and shrubs. Dawadawa (Parkia biglobosa), Baobab (Adansonia digitata), Shea (Vitellaria paradoxa) and Mango (Mangifera indica) are common trees found. The climate is warm, Semi-arid with average total annual monomodal rainfall of 950 mm. This short rainy season is followed by a pronounced dry season between October and April. The climate is characterized by dry and wet seasons, which are influenced mainly by two air masses, the North-East Trade winds and the South-Westerly's (Tropical Maritime). The harmattan air mass (North-East Trade Winds) is usually dry and dusty as it originates from the Sahara Desert. During such periods, rainfall is virtually absent due to low relative humidity, which rarely exceeds 20 percent and low vapour pressure less than 1000 Pascal. Day temperatures are high recording 42° Celsius (especially between February and March) and night temperatures could be as low as 18° Celsius. The soil in the study area has been described as savannah ochrosols with Sandy loam according to IUSS World Reference Base (2006).



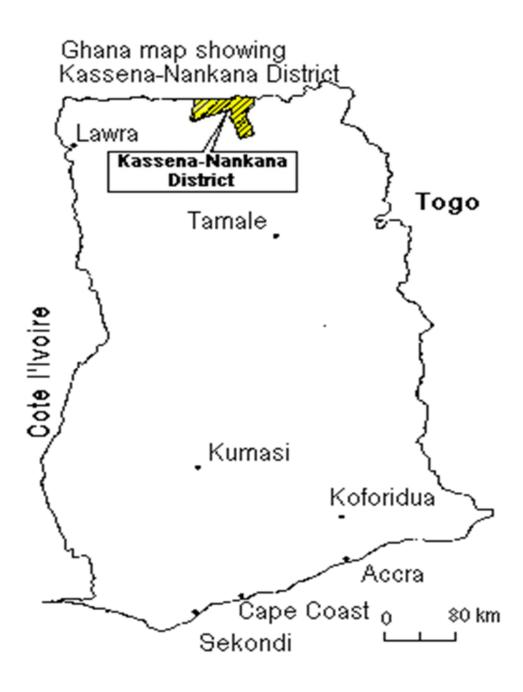


Figure 3: Map of Ghana showing Kassana/Nankana East District



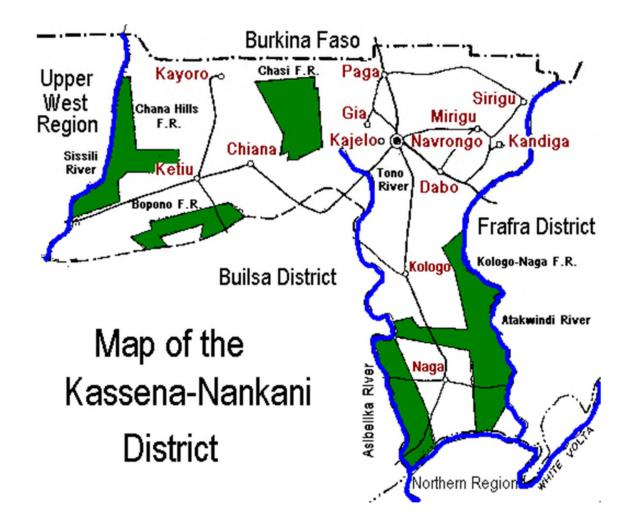


Figure 4: Map of Kassena/Nankana East District

# 3.2 Experimental design and treatments

The experimental design was a  $4 \times 3$  factorial laid out in a Randomized Complete Block Design (RCBD) with three (3) replications. A Factorial treatment combination consisting of four (4) pearl millet varieties (Akad-kom, Kaanati, Naad-Kohblug and Waapp Naara) and three (3) intercropping patterns (Sole millet, Millet-cowpea (1:1) and millet-cowpea (2:1)) were used as treatments (Table 1). Apart from these treatments, additional plot was created under each replication for sole cowpea to



enable calculation of land equivalent ratio (LER). There were thirteen (13) plots in each replication with each plot measuring 5 x 5 m (25 m<sup>2</sup>) with total plot size of 1,386 m<sup>2</sup>. An alley of 1.5 m between blocks and 1.0 m between plots was used for easy movement of materials and agronomic operations. Each plot consisted of 8 ridges and 5 m long (25 m<sup>2</sup>). The millet varieties were released by CSIR-SARI and obtained from SARI, Manga-Bawku. The local photoperiod sensitive medium maturing spreading cowpea type ("Padituya") from farmers was used.

# 3.3 Pearl millet varieties and cropping patterns

# 3.3.1 Factor 1: Pearl millet varieties

Four pearl millet varieties were tested:

Akad-kom

Kaanati

Naad kohblug

Waapp naara

# 3.3.1 Factor 2: Cropping patterns

The cropping patterns were

One row of pearl millet to one row of cowpea

Two rows of pearl millet to one row of cowpea

Non-intercropped plots, Sole pearl millet and Sole cowpea were made to serve as sole crop



Code	Treatments				
T1	Sole Akad-kom				
T2	1 row Akad-kom : 1 row cowpea				
Т3	2 rows Akad-kom : 1 row cowpea				
T4	Sole Kaanati				
Т5	1 row Kaanati : 1 row cowpea				
Т6	2 rows Kaanati : 1 row cowpea				
Τ7	Sole Naad kohblug				
Τ8	1 row Naad kohblug : 1 row cowpea				
Т9	2 rows Naad kohblug : 1 row cowpea				
T10	Sole Waapp naara				
T11	1 row Waapp naara : 1 row cowpea				
T12	2 rows Waapp naara : 1 row cowpea				
T13	Sole cowpea				

**Table 1: Treatment combination** 



# VARIETIES OF PEARL MILLET



Plate 1. Akad-kom



Plate 2. Kaanati



Plate 3. Naad kohblug





Plate 4. Waapp naara

# **CROPPING PATTERNS**



Plate 5. Sole pearl millet



Plate 6. Sole cowpea





Plate 7. One row of pearl millet to one row of cowpea



Plate 8. Two rows of pearl millet to one row of cowpea

# 3.4 Preparation of land and seed planting

The vegetation was cleared, bullocks were used to plough and ridges made across the slope followed by pegging to layout the experimental plots. Germination test of seed was done to ascertain their viability. Each of the millet varieties was planted at a planting distance of 0.75 m  $\times$  0.3 m (0.225 m<sup>2</sup>) and row length of 5 m (approximately 7 stands per row). A maximum of five seeds were planted per hole and seedlings thinned to two plants per hole two weeks after emergence. Cowpea was planted at three seeds per hole and thinned to two seedlings at a spacing of 0.75 m $\times$ 0.2 m (0.15 m<sup>2</sup>) and row length of 5 m (approximately 7 stands per row). Cowpea variety was also sown in three separate sole plots for determination of Land Equivalent Ratio (LER). In



sole and intercrop, both millet and cowpea were sown at a depth of 3 cm on the same day. Empty hills were refilled first week after planting.

# 3.5 Management of plants in the field

Weeding was conducted at two (2) and five (5) weeks after planting (WAP) (Joshua and Gworgwor, 2000) using hoe, followed by careful hand pulling of other weeds except *Striga*.



Plate 9: Weed control at 2 WAP

Plate 10: Weed control at 5 WAP

#### 3.6 Data colletion

On Soil, Striga count, millet, and cowpea data were gathered as described below:

#### **3.6.1.** Soil sampling and analyses

Soil samplings were done prior to planting and immediately after harvest. An auger was used to take five representative soil samples on the experimental field at a depth of 0-10 and 10-20 cm from each replication. The soil samples were taken in a zigzag way across each replication (Smith and Atkinson, 1975). Samples were then bulked together and prepared for analysis for initial soil status at the start of the experiment. The second sampling followed similar procedure as in first sampling above, but across treatments jus tafter harvesting to assess which and how much nutrient was left as residue in the soil. The soil samples were air-dried crushed and passed through a 2 mm



sieve. Gravel, stones, non-decomposed plant parts were all discarded. Samples were then stored in polythene bags for chemical and physical analysis. The samples were sent to Council for Scientific and Industrial Research, Savanna Agricultural Research Institute (CSIR-SARI) soil laboratory for analyses of the soil physico-chemical properties.

# 3.6.1.1 Soil pH

The initial pH was determined using a glass electrode (H19017 Microprocessor) pH meter in a 1:2.5 soil to distilled water ratio. A 10 g air-dried soil was weighed into a 100 ml beaker. To this, 50 ml distilled water was added and stirred vigorously for 20 minutes. The soil–water suspension was allowed to stand for 30 minutes. After calibrating the pH meter with buffer solution of pH 4.0 and 7.0, the pH was read by immersing the electrode into the upper part of the suspension (Motsara and Roy 2008).

# 3.6.1.2 Soil organic carbon

The modified Walkley and Black procedure as described by Nelson and Sommers (1982) was used to determine organic carbon. The procedure used involves a wet combustion of the organic matter with a mixture of potassium dichromate and sulphuric acid after which the excess dichromate was titrated against ferrous sulphate. One gram soil was weighed into a conical flask. A reference sample and a blank were included in separate conical flasks. Ten millilitres of 0.166 M (1.0 N) potassium dichromate solution was added to the soil and the blank flask. To this, 20 ml of concentrated sulphuric acid was carefully added from a measuring cylinder; contents were then swirled and allowed to stand for 30 minutes on an asbestos mat. Distilled water (250 ml) and 10 ml concentrated orthophosphoric acid were added and the



mixture allowed to cool. One milliliter of diphenylamine indicator was added and titrated with 1.0 *M* ferrous sulphate solution. Calculation:

Where:

M = molarity of the ferrous sulphate solution

 $V_1$  = volume of ferrous sulphate solution required for blank titration, mL

 $V_2$  = volume of ferrous sulphate solution required for sample titration, mL

g = weight of air dry sample in grams

mcf = moisture correction factor (100 + % moisture) / 100

#### **3.6.1.3 Soil total nitrogen**

Initial total nitrogen was obtained using the Kjeldahl method; involving digestion and distillation as described by Bremner and Mulvancy (1982). Ten grams of soil sample was weighed into a Kjeldahl digestion flask and 10 ml distilled water added to it. After 30 minutes, 5 ml concentrated sulphuric acid and selenium mixture were added, mixed carefully and digested for 3 hours until a colourless solution was observed. The digest was diluted with 50 ml distilled water and allowed to cool. The digest was made to 100 ml with distilled water and mixed well. A 10 ml aliquot of the digest was transferred to the reaction chamber and 20 ml of 40% NaOH solution was added followed by distillation. The distillate was collected over 4% boric acid. Using bromocresol green as an indicator, the distillate was titrated with 0.02 NHCl solutions. A blank distillation and titration was also carried out to take care of N traces in the reagents as well as the water used. Calculation:



Where:

A = volume of standard HCl used in the sample titration

B = volume of standard HCl used in the blank titration

N = Normality of standard HCl

#### 3.6.1.4 Available phosphorous

The readily acid–soluble forms of phosphorus were extracted with Bray No. 1 solution as outlined by Olsen and Sommers (1982). Phosphorus in the sample was determined on a spectrophotometer (210 VGP Buck scientific) by the blue ammonium molybdate with ascorbic acid as a reducing agent. A 5 g soil was weighed into 100 ml extraction bottle and 35 ml of Bray 1 solution (0.03 *M*NH<sub>4</sub>F and 0.025 *M* HCl) was added. The bottle was placed on a reciprocal shaker and shaken for 10 minutes and filtered through a Whatman No. 42 filter paper. An aliquot of 5 ml of the filterate was pipetted into 25 ml flask and 10 ml colouring reagent (ammonium paramolybdate) was added followed by a pinch of ascorbic acid. After mixing well, the mixture was allowed to stand for 15 minutes to develop a blue colour. The colour was measured using a spectrophotometer at 660 nm wavelength. A standard series of 0, 1.2, 2.4, 3.6, 4.8, and 6.0 mg P/L were prepared by pipetting respectively 0, 10, 20, 30, 40 and 50 ml of 12.0 mg P/L in 100 ml volumetric flask and made to volume with distilled water. The initial available phosphorus was then extrapolated from the standard curve which gave 6.91 mg/kg.

Calculation:



$$P(mg/kg) = \frac{(a-b)\times 35\times 15\times mc}{g}$$

Where:

a = mg P/L in the sample extract

b = mg P/L in the blank

g = sample weight in grams

mcf = moisture correction factor

35 = volume of extraction solution

15 = final volume of the sample solution

# **3.6.1.5 Extraction of exchangeable cations**

Potassium in the soil was determined in 1.0 M ammonium acetate (NH<sub>4</sub>OAc) extract. A 10 g sample was transferred into a leaching tube and leached with a 250 ml of buffered 1.0 M ammonium acetate (NH<sub>4</sub>OAc) solution at pH 7. Hydrogen plus aluminium were determined in 1.0 *M* KCl extract as described by Page *et al.* (1982).

#### **3.6.1.6 Determination of exchangeable potassium**

Potassium in the percolate was determined using flame photometry as described by Helmke and Sparks (1996). Standard series of potassium was prepared by diluting 1000 mg/l potassium solution to 100 mg/l. Portions of 0, 5, 10, 15 and 20 ml of the 100 mg/l standard solutions were put into 200 ml volumetric flasks. One hundred millilitres of 1.0 *M*NH<sub>4</sub>OAc solution was added to the flask and made to 200 ml with distilled water. The standard series obtained were 0, 2.5, 5.0, 7.5, 10.0 mg/l for potassium. Potassium was measured directly in the percolate by flame photometry at wavelength of 766.5nm.



Calculation:	Exchangeable	Κ	(cmol	(+)	/kg	soil)	=
$\frac{(A-B)\times 250\times mcf}{(10\times 39.1\times g)}.$							4

Where:

A = mg/L K in the diluted sample

B = mg/L K in the blank sample

g = air dried sample weight of soil in grams

mcf = moisture correction factor

#### 3.6.1.7 Determination of calcium and magnesium exchangeable

Twenty five milliliter portion of the extract was removed into a conical flask and the volume made to 50 ml with distilled water. Potassium ferro-cyanide (1 ml) at 2%, hydroxylamine hydrochloride (1 ml), potassium cyanide (1 ml) at 2% (from a burrette), ethanolamine buffer (10 ml) and 0.2 ml Eriochrome Black T solution were added. The mixture was titrated with 0.01 Methylene diamine tetraacetic acid (EDTA) to a pure turquoise blue colour. A 20 ml 0.01 MEDTA in the presence of 25 ml of 1.0 M ammonium acetate solution was added to provide a standard blue colour for titration and the titre value recorded. The titre value of calcium was subtracted from this value to get the titre value for magnesium.

 $V_1 = mL$  of 0.01 *M* EDTA used in the sample titration  $V_2 = mL$  of 0.01 *M* EDTA used in the blank titration W = weight in grams of air dry soil extraction 0.01 = concentration of EDTA used, Moldm<sup>-3</sup>



# 3.6.2 *Striga hermonthica* seed bank determination before planting and after harvest

Before planting and after harvest, a composite soil sample was obtained from each of the blocks by randomly sampling soil from each plot and mixed thoroughly. One (1) kg soil sample was obtained from the composite sample and taken to SARI in Nyankpala for *Striga* seed count determination. Average *Striga* counts were determined for each of the plots through potassium carbonate separation method as outlined by Berner *et al.*, (1997).

#### 3.6.3 Striga count and Biomass

This was done by counting the total number of *Striga* in each of the plots. The counting was done in weeks 8, 10, 12, and 14 after planting millet. At each *Striga* count, the plants of the parasite were uprooted and sent to the University for Development Studies (UDS) Laboratory in Tamale and fresh weight were taken. The parasitic plantswere then packed in envelopes and oven dried at 80°C for 48 hours and weighed for biomass determination using electronic scale.

# **3.6.4 Millet traits measurements**

#### 3.6.4.1 Plant height

The plant heights were evaluated using a tape measure and the mean calculated for each plot from the floor to the stem tip from the randomly marked ten (10) crops in each plot. Data was taken at 3, 5, 7 and 9 weeks after planting (WAP).





Plate 11. Measuring plant height

#### **3.6.4.2** Number of leaves

Number of leaves was drawn for each plot on the same date plant height were taken and the mean value was calculated.

# 3.6.4.3 Pearl millet leaf area (LA)

Leaf area of millet was determined at 3, 5, 7 and 9 WAP. LA was taken by measuring the length and width of three (3) leaves from the lower part of the plant, in the middle and at the top on each of the ten (10) tagged plants in each plot.

l= leaf length

w=leaf width

k = factor (in cereals = 0.75).



#### 3.6.4.3.1 Pearl millet leaf area index (LAI)

Pearl millet leaf area index was calculated at 3, 5, 7 and 9 WAP. Leaf area index (LAI) expresses the ratio of leaf surface (One side only) to the ground area occupied by the plant or a crop stand worked out as per specifications of Gardner *et al.* (1985). Leaf area index was calculated by dividing the total area of leaves by total land area it occupied.

# 3.6.4.4. Tiller count

At the base of the plant, the number of tiller emanating from ten (10) tagged plants at 3 and 5 WAP was carefully counted.



Plate 12. Pearl millet tiller count

# 3.6.4.5 Reproductive tiller number

Tillers that were bearing or producing panicles were also counted and sampled averages were computed from the results at 7 WAP.



#### 3.6.4.6 Days to 50% heading of pearl millet

Records were taken on the individual plants that flowered every day until half of the total plant population flowered in each of the plot. The number of days it took for half of the total plant population to flower was was recorded as days to 50% heading.

#### 3.6.4.7 Length, diameter and weight of panicle

Average length of the panicle head was estimated using tape measure from the harvested panicles. The head circumference was first estimated using tape measure, which was then used to calculate the panicle's average diameter using the formula below; (D = C/ $\pi$ ); where D = diameter C = circumference and  $\pi$  = 3.143. After harvest, initial new head weights were taken. The heads were evenly dried and then weighed on an electronic balance and the average head weight was calculated.

#### 3.6.4.8 Number of days to maturity

It was determined and recorded as the amount of days it took for the panicle to reach maturity.

# 3.6.4.9 Biomass/Stover weight

Pearl millet stalks were cut near the soil surface and their total fresh weight taken. A subsample was thereafter taken from the total stalks in each plot, weighed and recorded. The subsample was thereafter dried and weighed. The weights for both were used to calculate the pearl millet biomass.

#### 3.6.4.10 1000 seed weight and Total grain yield

Thousand seeds were chosen from each therapy using electronic weighing equilibrium and weighed. The weights of the seeds were determined in grammes (g). Grain yield



(GY) was estimated using a measurement scale to weigh the grain yield per plot after drying the panicles in the sun to about 10 percent moisture content, threshing, winnowing, and cleaning. Using the formula (10000 x yield per plot)/(plot size x 1000), the grain yield per plot was converted to kg/ha

# 3.6.5 Cowpea traits

Height of plant, number of branches of leaves per plant, number of nodules at 42 DAS, number of pods per plant, weight of pods at harvest, dry weight of pods, number of seeds per pod, weight of 100 grains, yield of grains, and yield / plot of Haulm.

#### 3.6.5.1 Plant height

Five plants were randomly selected from each plot and tagged. Their heights were measured at 7 WAP and at flowering stage using a graduated meter rule from the soil level to the last terminal leaf of the plant. The mean height of the five plants was recorded to represent each treatment.

#### 3.6.5.2 Number of leaves

On the five marked crops, the amount of the cowpea leaf was counted at 7 WAP and the mean value was calculated.

#### 3.6.5.3 Nodule count

At 42 DAP; the roots of five randomly selected plants were carefully dug using a shovel. The soil was carefully removed and all nodules picked into a white envelope and sealed. The nodules attached to root hairs were gently washed under running water in a fine sieve to remove all remaining nodules and soil particles. The nodules



were then finally counted and their mean recorded. Plant stand lost was compensated during the statistical analyses. *Striga* count and leaf count data were transformed using the square root ( $\sqrt{n} + 0.5$ ) transformation.

#### 3.6.5.4 Effective nodules and nodule dry weight

To determine the efficient ones, the nodules were taken to the laboratory and sliced open with a blade. Those with reddish and pinkish colour were considered effective while those with green, grey or dark colour were considered ineffective (Gwata *et al.*, 2003). After drying the oven at 65°C for 48 hours, nodule dry weight was determined using an electronic scale.

#### 3.6.5.5 Biomass yield

Five (5) plants were randomly chosen and cut to the ground level for shoot dry matter determination at 50% flowering. Plant materials were then put in large brown envelopes and oven dried at 60°C for 72 hours. The dried plant materials were then weighed and biomass dry weight determined.

# 3.6.5.6 Number of pods and seeds per plant

# 3.6.5.7 Weight of hundred seeds and grain yield

One hundred seeds from each plot were selected and weighed using on an electronic scale and the weights were recorded in grammes. Grain yield was determined from the



net plot within two middle rows of each plot. Plants within the net plot (the central rows) were harvested, threshed and dried in an oven for 96 hours at 65°C and weighed. The grain yield was extrapolated from the dry weight of the grain as suggested by Okogun *et al.* (2005).

# 3.6.6 Land equivalent ratio

To study competition effects between crops and to evaluate intercrop performance, the competition function; Land Equivalent Ratio (LER) was calculated. The LER is an accurate assessment of the biological efficiency of the intercropping situation. For treatments to be analyzed as an additive series, the land equivalent ratio (LER) was calculated as described by (Alhassan and Egbe, 2014):

$LER = LER_{im} + LER_{sm}$	.9
$PLER = \frac{Yim}{Ysm} \dots \dots$	

Where the subscript letters, m and c stand for pearl millet and cowpea, respectively;  $Y_{im}$  and  $Y_{sm}$  are yields of pearl millet intercrop and sole crop while  $Y_{ic}$  and  $Y_{sc}$  represent yields of cowpea intercrop and sole crop. LER value above one indicates an advantage of intercropping over sole cropping while LER value below one shows that there is no advantage by intercropping.

# 3.7 Analysis of data

Using GENSTAT statistical software version 12, data collected was subjected to Variance Analysis (ANOVA). Significant differences between treatments were determined at a probability level of 5 percent using the Least Significance Difference



(LSD). All count data (i.e., *Striga* count) were transformed logarithmically (Kihara *et al., 2011*) before being subjected to ANOVA to reduce variation in the results.



#### **CHAPTER FOUR**

#### **4.0 RESULTS**

#### 4.1 Rainfall in 2018

Rainfall for the 2018 crop season began in May with an average rainfall of 169 mm in the Kassena-Nankana East District of the Upper East Region of Ghana. Before decreasing in October, the precipitation improved and peaked to 261 mm, giving sufficient relative humidity to promote early pearl millet growth and development (Fig. 5).

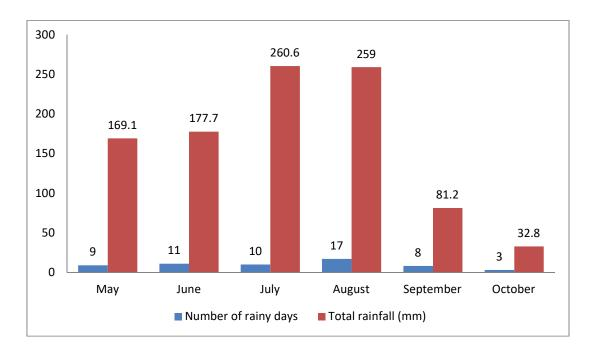


Figure 5: Rainfall during the 2018 cropping season at Natugnia-Sirigu

Source: (Navrongo meteorological station, 2018)



# 4.2 Initial and postharvest soil analysis for soil physico-chemical properties

Variety and intercropping did not affect the physico-chemical properties of soil. However, baseline soil analysis gave lower percentages of soil nutrient such as nitrogen, phosphorous, calcium and magnesium in both top and sub soils (Table 2) compared to postharvest soil analysis (Table 3). Organic carbon percent, nitrogen percent, calcium (Cmol+/kg) and magnesium (Cmol+/kg) were not substantially affected by the pearl millet variety and cropping pattern (P > 0.05).

# Table 2: Initial soil sample analysis

Depth (cm)	pН	<b>O.C</b> (%)	) N (%)	P (mg/kg)	K (mg/kg)	Ca	Mg	CEC
			Cmol+/kg					
0-10	5.84	1.17	0.11	6.64	67	2.72	0.82	5.26
10-20	5.57	0.85	0.07	5.58	59	1.80	0.56	3.87



Treatment	pН	<b>O.C</b> (%)	N (%)	P (mg/kg)	K (mg/	'kg) Ca		CEC
							Cr	nol+/kg
T1	5.42	1.70	0.32	5.82	78	2.73	0.79	5.66
T2	5.80	1.85	0.22	6.87	73	2.69	0.80	5.53
T3	6.02	1.71	0.35	6.79	69	3.11	0.94	5.81
T4	5.83	1.69	0.31	6.73	70	3.19	0.89	5.73
T5	5.75	1.83	0.27	6.85	71	2.73	0.91	5.34
T6	5.93	1.62	0.22	6.90	78	2.68	0.85	5.79
T7	5.87	1.74	0.20	6.84	76	3.10	0.93	5.63
Т8	6.17	1.88	0.36	6.91	74	3.02	0.87	5.84
T9	5.40	1.75	0.33	6.80	69	2.81	0.79	5.77
T10	5.72	1.59	0.23	6.80	72	2.88	0.89	5.80
T11	5.85	1.73	0.27	6.91	77	2.30	) 0.86	5.59
T12	5.82	1.68	0.27	6.79	69	2.77	7 0.85	5.38
T13	5.54	1.90	0.38	6.93	80	3.15	5 0.83	5.22

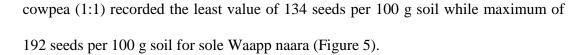
# Table 3: Soil sample analysis after harvest

# 4.3 Initial and postharvest *Striga* seed bank determination

Initial *S. hermonthica* soil seed bank varied with plots and postharvest *S. hermonthica* soil seed bank was significantly affected (P < 0.05) by pearl millet variety and cropping pattern (Figure 6). The initial *S.hermonthica* soil seed bank ranged from 353 to 374 seeds per 100 g soil sample. The postharvest *S. hermonthica* soil seed bank revealed that Akad-kom intercropped with cowpea (1:1) and Naad kohblug intercropped with



### www.udsspace.uds.edu.gh



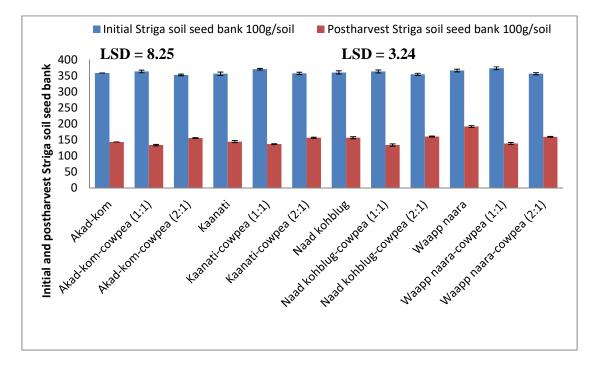


Figure 6: Effect of treatments on *S. hermonthica* soil seed bank. Bars represent SEM



#### 4.4 Percentage reduction in soil Striga seed bank

Percentage reductions in *Striga* soil seed bank were significantly affected by interaction between pearl millet variety and cropping pattern. Percentage *Striga* soil seed bank reduction ranged from 31 to 46 percent (Figure 7). The greatest percentage reduction in *Striga* soil seed bank observed in Naadd kohblug intercropped with cowpea (1:1), Kaanati inetercropped with cowpea (1:1) and Akad-kom inetercropped with cowpea (1:1) (46%), whilst the lowest was recorded for sole Waapp naara (31%).

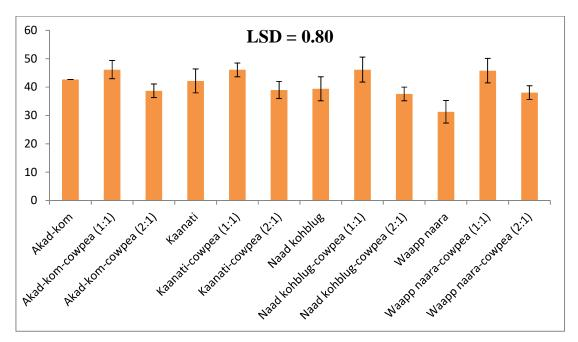


Figure 7: Percentage reduction in soil Striga seed bank. Bars represent SEM



## 4.5 Pearl millet growth data

## 4.5.1 Plant height

The interaction between pearl millet variety and cropping pattern showed no significant difference in pearl millet plant height at 3, 5 and 7 WAP (P>0.05). However, as shown in Table 4, the main effect (millet variety) had an important effect on plant height at 3, 5, 7, and 9 WAP. Naad kohblug produced the tallest plant height in all sampling periods followed by Kaanati while the Akad-kom and Waapp naara were statistically similar. Intercropping influenced plant height with MC (2:1) cropping pattern giving the greatest plant height of 99.70, 146.30 and 161.30 cm at5, 7 and 9 weeks after planting respectively.

Treatment	Plant hei	ght (cm) in wee	ks after planting	(WAP)
	3	5	7	9
Variety				
Akad-kom	22.40	94.70	134.30	154.40
Kaanati	27.40	100.40	144.80	164.30
Naad kohblug	28.50	103.30	148.10	170.70
Waapp naara	24.30	80.50	124.40	140.50
LSD (5%)	2.69	7.90	11.03	6.67
Cropping pattern				
Sole crop	26.48	87.20	141.00	159.30
AC (1:1)	24.38	87.20	126.40	151.80
AC (2:1)	26.10	99.70	146.30	161.30
LSD (5%)	2.33	7.90	9.55	5.78
CV (%)	10.70	6.85	8.20	4.30
/ * CP interaction	NS	NS	NS	11.56

Table 4: Effect of milliet-cowpea intercrop on millet plant height

#### 4.5.2 Leaf area index (LAI)

Result on the effect of pearl millet variety and crop pattern on the Leaf Area Index (LAI) showed that the parameter was not significantly affected by the interaction between millet variety and crop pattern (P>0.05). However, pearl millet variety significantly (P<0.05) influenced leaf area index, such that Naad kohblug and Akad-kom exhibited significant superiority over the remaining varieties for LAI (Table 5). Waapp naara registered the least LAI at 5, 7 and 9 WAP.

The results revealed high significant differences between the cropping patterns for leaf area index during the investigation period (Table 5). The MC (1:1) cropping pattern exhibited superiority over the remaining cropping patterns for LAI. The MC (2:1) cropping pattern registered the least LAI at 3, 5, and 9 WA



Leaf area in	AP)		
3	5	7	9
0.84	3.33	5.04	3.88
0.73	3.69	5.33	3.41
0.94	5.29	7.53	5.51
0.79	3.10	4.79	2.58
0.05	0.33	0.33	0.29
0.63	3.57	5.16	3.28
0.77	4.63	6.17	4.12
0.52	2.95	4.79	3.55
0.14	0.96	0.96	0.84
18.00	6.80	8.90	7.20
NS	NS	NS	NS
	3 0.84 0.73 0.94 0.79 <b>0.05</b> 0.63 0.77 0.52 <b>0.14</b> 18.00	3       5         0.84       3.33         0.73       3.69         0.94       5.29         0.79       3.10         0.05       0.33         0.63       3.57         0.77       4.63         0.52       2.95         0.14       0.96         18.00       6.80	0.84 $3.33$ $5.04$ $0.73$ $3.69$ $5.33$ $0.94$ $5.29$ $7.53$ $0.79$ $3.10$ $4.79$ $0.05$ $0.33$ $0.33$ $0.63$ $3.57$ $5.16$ $0.77$ $4.63$ $6.17$ $0.52$ $2.95$ $4.79$ $0.14$ $0.96$ $0.96$ $18.00$ $6.80$ $8.90$

Table 5: Effect of millet-cowpea	intercrop on leaf area index
----------------------------------	------------------------------



#### 4.5.3 Pearl millet tiller count

At 3 and 9 WAP, the interaction between pearl millet varieties and cropping patterns did significantly (P < 0.05) affect tiller counts. However, at 5 and 7 WAP, the interaction was insignificant. At 7 and 9 WAP, Waapp naara gave the highest tiller count per plant of 4.04 and 4.11 respectively, compared to Akad-kom, Kaanati and Naad-kohblug treatment means.

With regards to cropping pattern, sole crop recorded the highest tiller counts of 2.93, 4.95, 3.95 and 4.03 per plant at 3, 5, 7 and 9 WAP respectively as shown in Table 6.

Treatment	Tiller coun	ts in weeks after	planting (WA	P)
	3	5	7	9
Variety				
Akad-kom	2.81	4.90	3.51	3.57
Kaanati	2.70	4.33	3.17	3.12
Naad kohblug	2.63	4.52	3.61	3.68
Waapp Naara	2.48	4.34	4.04	4.11
LSD (5%)	0.35	0.60	0.42	0.31
Cropping pattern				
Sole crop	2.93	4.95	3.95	4.03
MC (1:1)	2.43	4.35	3.38	3.38
MC (2:1)	2.62	4.27	3.42	3.46
LSD (5%)	0.30	0.52	0.36	0.27
CV (%)	13.50	13.60	12.00	8.70
V * CP	0.61	NS	NS	0.54

Table 6: Effect of pearl millet-cowpea intercrop on tiller counts



## **4.5.4 Pearl millet productive tiller count**

The interaction between pearl millet varieties and cropping patterns did not significantly (P>0.05) affect pearl millet productive tiller counts at 7 and 9 WAP. However, the main effect of pearl millet variety significantly affected number of productive tiller counts at 7 WAP. Akad-kom recorded the greatest number of productive tiller counts (1.49 per plant) than Kaanati, Naad kohblug and Waapp naara treatments at 7 WAP. There was no significant difference between Akad-kom, Kaanati and Naadd kohblug.

Treatment	Productive tiller counts in weeks after planting (WAP)		
	7	9	
Variety			
Akad-kom	1.49	1.68	
Kaanati	1.33	1.36	
Naad kohblug	1.51	1.68	
Waapp naara	0.74	1.70	
LSD (5%)	0.35	0.31	
Cropping pattern			
Sole crop	1.22	1.73	
MC (1:1)	1.22	1.68	
MC (2:1)	1.09	1.40	
LSD (5%)	0.30	0.27	
CV (%)	30.50	19.90	
V * CP	NS	NS	

Table 7: Effect of pearl millet-cowpea intercrop on productive tiller counts



## 4.5.5 Days to 50% heading for pearl millet

Pearl millet varieties and cropping pattern showed significant (P < 0.05) difference on days to 50% heading of pearl millet. Days to 50% heading recorded on the different treatments varied from 41 to 48 days. Sole Waapp naara recorded the greatest number of days to 50% heading (48 days) followed by Naad kohblug-cowpea (2:1) (45 days). There was lower value for days to 50% heading at sole Kaanati treatment mean (41 days) (Figure 7). All other treatment effects were statistically similar.

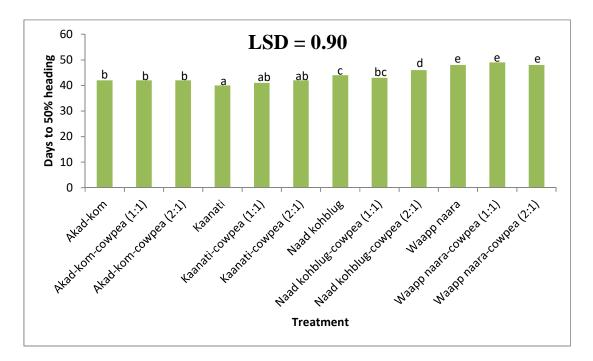


Figure 8: Days to 50% heading of pearl millet as affected by treatments



### 4.6 Striga data

#### 4.6.1 Striga count

Interaction between pearl millet varieties and intercropping significantly influenced (P < 0.05) Striga count at 8, 10 and 12 WAP (Table 8). Waapp naara had significantly greater Striga emergence of 4.40, 4.85 and 7.47 per plot at 8, 10 and 12 WAP respectively compared to other treatment. Kaanati had very low Striga counts (2.25 emergence plot<sup>-1</sup>) at 8 WAP. At week 10 and 12, Naad kohblug gave the least emergence of 1.74 and 1.79 respectively per pot. Averagely, Sole crop recorded the highest (4.00 and 6.73) Striga seedling emergence at 10 and 12 WAP respectively with MC (1:1) treatment recording the lowest (1.72, 1.71 and 2.63) at 8, 10 and 12 WAP respectively.

Among the sole, Waapp naara recording the highest (2.40, 3.13 and 4.56 kg/ha) and Naad kohblug gave the lowest (1.65, 1.30 and 1.26 kg/ha) at 8, 10 and 12 WAP, respectively (Table 8).

At week 14, pearl millet varieties and cropping patterns did not show a significant difference in terms of *Striga* numbers.



Treatment	Striga cou	nt $(\sqrt{x} + 0.5)$ in	n weeks after p	olanting (W	AP)
	8	10	12	14	Cumulative
Variety					
Akad-kom	2.27	2.57	4.00	1.75	1.67
Kaanati	2.25	3.06	4.52	1.15	1.69
Naad kohblug	2.68	1.74	1.79	1.07	1.46
Waapp Naara	4.40	4.85	7.47	2.59	3.57
LSD (5%)	1.48	1.66	1.96	1.57	0.48
Cropping pattern					
Sole crop	3.49	4.00	6.73	1.87	2.66
MC (1:1)	1.72	1.72	2.63	1.86	1.42
MC (2:1)	3.50	3.45	3.97	1.69	2.21
LSD (5%)	1.28	1.44	1.69	1.35	0.41
CV (%)	52.10	55.60	45.10	88.60	23.20
V * CP	2.56	2.87	3.39	NS	0.83

# Table 8: Effects of pearl millet variety and cropping pattern on Striga count

NS = No significant difference



65

#### 4.6.2 Striga biomass production

At 7 WAP, *Striga* biomass was not affected by the interaction between pearl millet varieties and crop patterns (P > 0.05). *Striga* biomass was considerably affected by the primary impact of pearl millet variety (P < 0.05). Waapp naara produced the highest (2.40 g/ha) *Striga* biomass at 8 WAP while Naad kohblug produced the lowest (1.65 g/ha) *Striga* biomass as shown in (Table 9). With regards to cropping patterns, MC (2:1) gave the highest (2.00 g/ha) *Striga* biomass followed by sole crop (1.99 g/ha) and MC (1:1) being 1.19 g/ha at 8 WAP. The interaction of pearl millet varieties and cropping patterns for *Striga* biomass at 10 and 12 WAP was significantly different (P < 0.05). The lowest *Striga* biomass of 1.30 and 1.26 g/ha were recorded in Naad kohblug at 10 and 12 WAP respectively and the highest *Striga* biomass of 3.13 and 4.56 g/ha were recorded for Waapp naara at 10 and 12 WAP respectively. Neither the pearl millet variety nor the cropping pattern resulted in significant (P > 0.05) influence on *Striga* biomass production at 14 WAP.



Treatment	Striga bio	mass in week	s after planti	ng (WAP)
	8	10	12	14
Variety				
Akad-kom	1.46	1.71	2.39	1.18
Kaanati	1.40	2.02	2.61	0.91
Jaad kohblug	1.65	1.30	1.26	1.30
Vaapp naara	2.40	3.13	4.56	1.80
LSD (5%)	0.70	0.95	1.12	0.84
cropping pattern				
ole crop	1.99	2.65	4.06	1.32
IC (1:1)	1.19	1.22	1.76	1 27
AC (2:1)	2.00	2.25	2.28	1.32
LSD (5%)	0.60	0.82	0.97	0.73
CV (%)	41.40	47.60	42.30	66.20
/ * CP	NS	1.64	1.94	NS

# Table 9: *Striga* biomass (g/ha) production at 8, 10, 12 and 14 WAP



## 4.7 Pearl millet yield data

## 4.7.1 Pearl millet panicle length, girth and weight of panicle

The interaction between pearl millet varieties and cropping patterns did not significantly (P > 0.05) affect the panicle length, girth and weight of pearl millet. However, the main effect of pearl millet variety did significantly (P < 0.05) affect panicle length and girth of pearl millet. Naad kohblug treatment effect produced the highest (31.07 cm) panicle length while Akad-kom treatment effect produced the lowest (12.38 cm). Akad-kom treatment effect recorded the highest panicle girth (11.12 cm) while Kaanati treatment effect produced the lowest panicle girth (7.11cm) as shown in Table 10.



Treatment	Panicle length (cm)	Panicle girth (cm)	Panicle weight (g)
Variety			
Akad-kom	12.38	11.12	35.43
Kaanati	27.44	7.11	37.87
Naad kohblug	31.07	9.08	38.64
Waapp naara	22.91	8.08	38.49
LSD (5%)	0.83	0.16	2.86
Cropping pattern	n		
Sole crop	23.55	8.82	38.19
MC (1:1)	23.44	8.87	36.75
MC (2:1)	23.36	8.86	37.88
LSD (5%)	0.71	0.14	2.48
CV (%)	3.60	1.80	7.80
V * CP	NS	NS	NS

# Table 10: Effect of millet-cowpea intercrop on the pearl millet yield attributes



#### 4.7.2 Pearl millet 1000 grain weight, yield of grain and stover yield

The result showed that the interaction between pearl millet varieties and crop patterns did not affect 1000 grain weight significantly (P > 0.05). However, 1000 grain weight was considerably affected by the primary impact of pearl millet variety (P < 0.05). The weight of thousand grains in Naad kohblug (12.19 g/ha) was greater than that of other treatment means. Waapp naara treatment effect recorded the lowest 1000 grain weight of 8.29 g/ha.

The interaction between pearl millet varieties and cropping patterns did not significantly (P > 0.05) affect grain yield. However, the main effect of pearl millet variety was significantly (P < 0.05) different with regard to grain yield such that Akad-kom gave the highest (1892.00 kg/ha) while Waapp naara gave the lowest (1778.00 kg/ha).

The MC (1:1) cropping pattern produced the greatest millet grain yield (1890.00 kg/ha) and this was statistically higher than that of other cropping pattern.

Stover yield significantly differed (P < 0.05) among the pearl millet varieties with Naad kohblug producing the highest Stover yield (3300 kg/ha) than the other treatments. Kaanati gave the lowest Stover yield (2000 kg/ha). The interaction between pearl millet varieties and cropping patterns did not significantly (P > 0.05) affect the stover yield.



Treatment	1000 grain weight (g)	Grain yield (kg/ha)	Stover yield
(kg/ha)			
Variety			
Akad-kom	11.44	1892.00	2600.00
Kaanati	11.27	1822.00	2000.00
Naad kohblug	12.19	1889.00	3300.00
Waapp naara	8.29	1778.00	2333.00
LSD (5%)	0.18	65.70	239.00
Cropping pattern	1		
Sole crop	10.73	1833.00	2258.00
MC (1:1)	10.85	1891.00	2658.00
MC (2:1)	10.83	1792.00	2758.00
LSD (5%)	0.15	56.90	207.00
CV (%)	1.70	3.70	9.60
V * CP	NS	NS	NS

# Table 11: Effect of millet-cowpea intercrop on grain and stover yield



#### 4.8 Cowpea Data

## 4.8.1 Height of the cowpea plant, number of branches and number of leaves

Table 12 presents the outcomes of cowpea plant height, number of branches and number of leaves. The interaction between pearl millet variety and crop pattern did affect cowpea plant height and number of leaves per plant considerably (P<0.05). However, the interaction effect of the pearl millet variety and the crop pattern did not substantially (P>0.05) affect the amount of branches per plant at 7 WAP. Kaanati generated the largest (4.81) amount of cowpea branches while Naad kohblug gave the smallest (3.99) amount of cowpea branches that was considerably lower than the Akad-kom and Waapp naara treatment means.



Treatment	Plant height (cm)	Number of branches plant <sup>-1</sup>	Number of leaves plant <sup>-1</sup>
Variety		1	1
Akad-kom	117.11	4.70	108.44
Kaanati	112.18	4.81	115.47
Naad kohblug	109.54	3.99	104.23
Waapp naara	119.76	4.45	110.44
LSD (5%)	9.31	0.48	8.16
Cropping pattern			
Sole crop	-	-	-
MC (1:1)	113.07	4.70	105.57
MC (2:1)	115.02	4.33	109.94
LSD (5%)	8.50	0.33	7.45
CV (%)	5.40	7.20	5.10
V * CP	10.75	NS	9.42
Cowpea	109.23	4.77	92.66

# Table 12: Effect of millet-cowpea intercrop on cowpea growth parameters

NS = No significance difference



73

### 4.8.2 Cowpea number of nodules, dry weight and efficient percentage of nodules

The interaction between pearl millet variety and cropping pattern had a significant effect (P < 0.05) on the amount of nodules per plant and dry weight of the nodule. Akad-kom generated the lowest number of nodules per plant when cowpea was intercropped and considerably lower (P < 0.05) than other pearl millet varieties intercropped with cowpea. However, there was no important distinction (P > 0.05) between the treatment means of Waapp naara, Kaanati and Naad kohblug. The cropping pattern had no important impact on the number of nodules (P > 0.05).

The highest dry weight nodule was obtained when Naad kohblug, which was significantly higher (P < 0.05) than that of other treatments, was intercropped with cowpea. The effect of the Akad-kom treatments was also significantly lower than that of the Waapp naara and Kaanati treatment means as shown in Table 13.

MC (1:1) had the highest nodule dry weight (2.82 g/plant), while MC (2:1) had the lowest dry weight nodule of 2.64 g/plant. Intercropping has not affected the percentage of effective nodule significantly (P > 0.05).



Treatment	Number of nodules Plant <sup>-1</sup>	nodule dry weight (g)	Effective nodule percentage (%)
Variety			<u> </u>
Akad-kom	34.096	2.18	91.20
Kaanati	44.89	2.88	89.80
Naad kohblug	40.69	3.02	87.80
Waapp naara	45.05	2.93	86.60
LSD (5%)	5.66	0.56	9.08
Cropping pattern			
Sole crop	-	-	-
MC (1:1)	42.20	2.82	89.10
MC (2:1)	39.70	2.64	88.70
LSD (5%)	5.16	0.51	8.29
CV (%)	9.20	13.60	6.80
V * CP	6.53	0.64	NS
Cowpea	37.35	2.53	89.60

# Table 13: Effect of pearl millet-cowpea intercrop on nodules dry weight



#### 4.8.3 Number of pods per plant and seed number per pod

The interaction between pearl millet variety and crop pattern has not affected the number of pods per plant and the number of seeds per pod of cowpea significantly (P>0.05). However, the main effect of the varieties of pearl millet (P<0.05) affected the number of pods per plant significantly. Kaanati gave the highest number of pods per plant and this differed considerably (P<0.05) from that of combinations of Naad kohblug and Akad-kom treatment only. In terms of the number of pods per plant, Waapp naara ranked second to Kaanati and this was statistically higher (P<0.05) than the rest of the treatments. There was no significant difference (P>0.05) between Naad kohblug and Akad-kom's effects.



Treatment	Number of pod plant <sup>-1</sup>	Number of seeds pod <sup>-1</sup>	
Variety			
Akad-kom	10.28	11.35	
Kaanati	11.17	10.86	
Naad kohblug	10.40	10.82	
Waapp naara	10.78	10.52	
LSD (5%)	1.19	1.11	
Cropping pattern			
Sole crop	-	-	
MC (1:1)	10.83	11.09	
MC (2:1)	10.81	10.81	
LSD (5%)	1.09	1.01	
CV (%)	7.40	6.80	
V * CP	NS	NS	
Cowpea	12.13	11.57	

# Table 14: Effect of millet-cowpea intercrops on pod plant<sup>-1</sup> and seed pod<sup>-1</sup>



#### 4.8.4 Cowpea 100 seed weight, grain and haulm yield

The impacts on cowpea 100 seed weight, grain and haulm yield of pearl millet variety and cropping pattern are described in Table 15. Cowpea 100 seed weight was not considerably affected by intercropping (P > 0.05).

The interaction between pearl millet variety and crop pattern affected cowpea grain and haulm yield significantly (P < 0.05). Naad kohblug delivered the highest yield of grain and this differed significantly (P < 0.05) from that of Waapp naara and Akadkom treatment means. In terms of grain yield, Kaanati ranked second to Naad koblug, statistically higher (P < 0.05) than Waapp naara and Akad-kom combinations.

In terms of cropping patterns, MC (1:1) obtained the highest grain yield and this differed significantly (P < 0.05) from the rest of the cropping pattern. The MC (2:1) recorded the lowest 296.10 kg/ha grain yield. Kaanati produced the highest yield of 518.30 kg/ha and this differed significantly from the mean of 480.00, 471.70 and 436.70 kg/ha of Waappp naara, Akad-kom and Naad kohblug respectively.

MC (1:1) yielded the highest haulm yield, significantly (P < 0.05) higher than the treatment effect of MC (2:1).



Treatment	100 seed weight (g)	Grain yield (kg/ha)	Haulm yield
(kg/ha)			
Variety			
Akad-kom	14.18	266.70	471.70
Kaanati	14.35	323.30	518.30
Naad kohblug	14.48	370.00	436.70
Waapp naara	13.95	263.30	480.00
LSD (5%)	0.94	59.01	55.35
Cropping pattern			
Sole crop	-	-	-
MC (1:1)	14.44	386.10	542.00
MC (2:1)	14.13	296.10	432.00
LSD (5%)	0.86	63.00	50.53
CV (%)	4.40	13.50	7.60
V * CP	NS	79.69	63.91
Cowpea	14.60	623.30	570.00

# Table 15: Effect of millet-cowpea intercrop on seed weight, grain and haulm yield



### 4.9 Land equivalent ratio

Land equivalent ratio was significantly (P < 0.05) affected by intercropping (Table 16). The highest land equivalent ratio value of 1.44 was recorded on Naad kohblug variety and the lowest land equivalent ratio value of 1.24 was recorded on Waapp naara variety. All other treatment means were statistically similar. The MC (1:1) gave the highest (1.41) land equivalent ratio and this was significantly (P < 0.05) greater than the MC (2:1) cropping pattern (1.25).

Treatment	PLERc	PLERm	LER	
Variety				
Akad-kom	0.43	0.88	1.31	
Kaanati	0.52	0.78	1.30	
Naad kohblug	0.59	0.85	1.44	
Waapp naara	0.42	0.82	1.24	
LSD (5%)	0.09	0.15	0.13	
Cropping pattern				
MC (1:1)	0.57	0.84	1.41	
MC (2:1)	0.42	0.83	1.25	
LSD (5%)	0.07	0.11	0.09	
CV (%)	15.7	15.2	7.90	
V * CP	NS	0.22	0.18	

NS = No significance difference, PLERc = Partial land equivalent ratio cowpea,

PLERm = Patial land equivalent ratio of pearl millet



#### 4.10 Relationships between pearl millet agronomic parameters and Striga counts

Pearl millet grain yield negatively correlated with *Striga* count (r = -0.42) (Table 17). However, grain yield positively correlated with number of tiller count per plant, panicle girth and panicle weight per plant (r = 0.13 to 0.40). *Striga* biomass negatively correlated with panicle length, stover yield, grain yield (Table 17).

Table 17: Relationship between pearl millet agronomic parameters and Striga count

Parameter	1	2	3	4	5	6	7	8	9
1. Cumulative Striga count	t -								
2. Striga biomass (kg/ha)	0.95***	-							
3. Tiller count	0.40**	0.39**	-						
4. Productive tiller count	-0.01	0.05	0.25*	-					
5. Panicle length (cm)	-0.04	-0.07	-0.17	-0.23*	-				
6. Panicle girth (cm)	0.05	0.05	0.29*	0.23*	-0.91**	** _			
7. Panicle weight (g)	0.13	0.09	0.05	-0.02	0.36**	-0.31 <sup>*</sup>	* _		
8. Stover yield (kg/ha)	-0.19	-0.24*	-0.04	-0.02	0.36**	-0.03	0.17	-	
9. Grain Yield (kg/ha)	-0.42**	-0.39**	-0.06	-0.04	0.04	0.07	-0.28*	0.24*	<sup>*</sup> .48**

\* = significant (P<0.05), \*\* = significant (P<0.01), \*\*\* = significant (P<0.001). Values without

asterisk(s) have no significant linear correlation



#### **CHAPTER FIVE**

#### **5.0 DISCUSSION OF RESULTS**

#### 5.1 Soil physico-chemical analysis before planting and after harvest.

Results of baseline soil analysis showed that 0-10 cm depth was more fertile with high levels of Nitrogen (0.11%), organic carbon (1.17%) and available phosphorus (6.64 mg/kg), compared to 10-20 cm depth which had low levels of the same nutrients. The soil pH was within the range for productive soils. Results of soil textural analysis indicated that the site's textural class was sandy loam.

Postharvest soil analysis showed similar influence of treatments on soil fertility. Effects of millet-cowpea intercrop on essential nutrients were very much similar in postharvest soil analysis. Pieterse and Verkleiji, (2001) on contrary indicated that soybean crops enhance soil fertility. In sole cowpea and cowpea-cotton treatments, Rusinamhodzi (2006) also discovered that mineral N had risen. In the 0-25 cm soil layer under pea sole crop, Hauggaard-Nielsen *et al.* (2001b) noted greater soil mineral N at postharvest relative to other crop-independent treatments. Muoneke *et al.* (2007) stated that effectiveness of a cropping system not only reduced the *Striga* seed soil bank but also increased the nitrogen supply to the host crop. Gbehounou and Adongo (2002) pointed out that intercropping with cowpea leads to higher yield. In general, due to nitrogen fixation during the growing season, some legumes provide free supply of 15-20 units of nitrogen per month (Charles – Marie, 1992).



#### 5.2 Initial and postharvest Striga seed bank determination

Initial *S. hermonthica* soil seed bank varied with plots and postharvest *S. hermonthica* soil seed bank was significantly affected by pearl millet variety and cropping pattern (Figure 6). The initial *Striga* seed bank count was high compared to postharvest. The high seed bank load before planting might be due to the level of *S. hermonthica* plants that flowered and produced seeds previously (Amout, 2019). This is in line with Ejeta and Gressel, (2007) who reported that *Striga* seed bank is determined by the level of *Striga* plants that flower and produce seeds, coupled with lack of suicidal germination. The high seed bank load may also be favoured by mono cropping because mono cropping of cereal hosts with little or no specific measures against *Striga* would lead to immense amounts of seeds accumulating in the seed bank.

*Striga* seeds are disseminated through various mechanisms which include: runoff water from *Striga* infested fields which carries them in creeks and rivers and thereafter deposits them on farm plots; seeds eaten by animals and pass through the digestive tracts undamaged, and are later spread through animal droppings; seeds sticking on shoes and clothes, muddy soil and farm tools; and contaminants of planting seeds (Woomer and Savala, 2008). These activities would lead to an increase in *Striga* seed bank in areas where the seeds have been deposited irrespective of the soil fertility status in the areas.

#### 5.3 Pearl millet-cowpea intercrop reduced percent Striga seed bank

*Striga* seed bank is determined by the level of *Striga* plants that flower and produced seeds, coupled with lack of suicidal germination (Ejeta and Gressel (2007). A single *Striga* plant can produce 10,000–200,000 minute seeds under optimal conditions



(Hearne, 2009). The best sustainable *Striga* control should be the depletion of the vast, long lived *Striga* seed bank.

The influence of pearl millet-cowpea intercrop on *Striga* seed bank reduction was significant. Results from the present study showed that millet variety and cropping pattern reduced percentage *Striga* seed bank between 31.4 to 42.7% and 37.6 to 46.2%, respectively. Dugje and Ngala (2012) reported that the level of *Striga hermonthica* infestation of sole millet was significantly higher than millet intercropped with cowpea. De Groote *et al.*, (2010) reported suicidal germination of Striga and reduced Striga seed bank in maize soybean intercrop. Dawud *et al.* (2017) also reported depletion of the parasite seed bank with trap crop and thus reduce damage inflicted to cereal crops. Depletion of the *Striga* seed bank by trap crop (cowpea) may be as a result of suicidal germination (Murdoch & Kunjo 2003).

Interaction between Kaanati and Akad-kom varieties and the MC (1:1) cropping pattern reduced percentage *Striga* seed bank by 42% - 46%. The decreased number of *Striga* seed bank may be attributed to the suicidal germination caused by the germination stimulant produced by the cowpea (Padituya) roots. This agrees with De Groote *et al.*, (2010) and Amout (2019) who observed that the use of trap crop such as soybean triggers suicidal germination of *Striga* and therefore reduces the *Striga* seed bank in the soil when intercropped with maize. Findings by Schulz, *et al.* (2003) and Franke *et al.* (2005) indicated that intercropping *Striga* tolerant maize and selected soybean varieties led to 46% reduced *Striga* seed bank.



The results of this study also supported Kureh *et al.* (2000) observation that there is variability among non-host crops and within crop cultivars in their ability to stimulate *Striga* seed germination. The high seed bank in sole cropping is as a result of accumulation in the *Striga* seed bank. As reported by Mbwaga *et al.* (2001) the effectiveness of cereal-legume intercropping to influence *Striga* germination depends on the effectiveness of produced stimulants, root development, fertility improvement, shading effect and its compatibility to *Striga* species as the management option is *Striga* specific. As reported by Khan *et al.* (2002) the effectiveness of cereal-legume intercropping to influence solve of cereal-legume intercropping to germination depends on the effectiveness of cereal-legume is striga species as the management option is *Striga* specific. As reported by Khan *et al.* (2002) the effectiveness of cereal-legume intercropping to influence *Striga* germination depends on the effectiveness of cereal-legume intercropping to influence *Striga* species as the management option is *Striga* specific. As reported by Khan *et al.* (2002) the effectiveness of cereal-legume intercropping to influence *Striga* germination depends on the effectiveness of cereal-legume intercropping to influence *Striga* germination depends on the effectiveness of cereal-legume intercropping to influence *Striga* germination depends on the effectiveness of produced stimulants, root development, fertility improvement, shading effect and its compatibility to *Striga* species as the management option is *Striga* specific.

Result from the present study indicated that these *Striga* tolerant pearl millet varieties when planted can help reduce *Striga* soil seed bank in *Striga* endemic areas in the near future, as more will germinate but its growth and development is not supported. The reduced *Striga* seed bank in the soil in both cropping systems during 2018 cropping season at Natugnia-Sirigu in the field means a reduced potential for overall flower and capsule production and, consequently, a reduced capacity of increasing the *Striga* soil seed bank in the soil. Hence, an effective management approach to reduce and eventually deplete the *Striga* seed bank.

## 5.4 Pearl millet-cowpea intercrop reduced Striga numbers

The results showed that there was a very important distinction in the 8, 10 and 12 WAP incidence of *Striga*. The elevated *Striga* figures in the Waapp naara variety (4.40, 4.85 and 7.47) may be due to their susceptibility to the parasitic witch weed at



#### www.udsspace.uds.edu.gh

8, 10 and 12 WAP respectively. The high *Striga* seed bank might lead to more *Striga* emergence. *Striga* thrives well in areas with poor soil fertility. Carboso *et al.* (2010) reported that one of the witch weed most contributing factors for development is low soil fertility and cropping systems in Sub-Saharan Africa with no external inputs. Waapp naara recorded greater *Striga* emergence because it might be more susceptible compared to other varieties (Fasil and Wondimu, 2001). *Striga* attack incidence and severity depends on *Striga* susceptibility of the host (Esilaba 2008). Rodenburg *et al.* (2006) reported fewer resistant crops to *Striga* compared to non-resistant crops. The cowpea may have acted as trap plants, stimulating suicidal *Striga* germination or microclimate under the canopy of the plant. This is in agreement with Midega *et al.* (2010), who reported decreased Striga hermonthica in finger millet (*Eleusine coracana*) with desmodium green leaf (*Desmodium intortum*) compared to monocrops.

Low emergence of *Striga* varieties in Kaanati, Akad-kom, Naad kohblug intercropped with cowpea in the MC (1:1) cropping pattern could be attributed to reduced *Striga* germination or reduced attachment of germinated *Striga* to host plant roots as a result of interactive effect between variety and intercropping. The cowpea might have acted as a trap crop, stimulating suicidal *Striga* germination or microclimate under the crop canopy being altered and interfering with the germination and development of *Striga*, and Kaanati, Akad-kom, and Naad kohblug also exhibiting high resistance. The roots of several legumes are known to induce suicidal germination of *Striga* seeds, and this feature has been incorporated into the cereal-legume intercropping suppression strategies of *Striga* (Einallal, 2013).



The efficacy of cereal-legume intercropping to influence *Striga* germination depends on the efficacy of the stimulant/inhibitors produced, root development, fertility improvement, shading effect and its compatibility with Striga species as Striga's response to management options is specific (Mbwaga et al., 2001). Since Striga is a obligate parasite, interactions between Striga and its host serves as a key role in the survival of the parasitic weed, if this interaction has been interrupted, it could be an advantageous approach to the integrated management of this parasite. Differences in the production of Striga stimulants are known to occur between crop cultivars (Hess et al., 1992), and this may be the cause of reduced Striga emergence in Kaanati, Akadkom, Naad kohblug varieties, and crop pattern MC (1:1) in this study. Aliyu and Emechebe (2006) revealed that cowpea and soybean release exudates that cause Striga germination but were not parasitized as trap plants. This was in agreement with the findings of Kureh et al. (2006) who indicated that intercropping maize with cowpea reduced emerged Striga density. This reduction may also be due to shading effects from the cowpea canopyIt could also be the result of significantly higher plant stand per unit area and dense cover might have more suppressing and shading effect, thereby reduced soil temperature and hence reduced seed germination and emergence of S. hermonthica (Parker and Riches, 1993; Berner et al., 1996; Kureh et al., 2006). Shading especially with more than 60% light interception can reduce S. hermonthica infestation but not underground attachment of the parasite to maize (Oswald, 2005). Chivinge et al. (2001) reported that cowpea cultivars reduced Striga emergence by 40%.



*Striga* emergence was more prominent in Waapp naara and MC (2:1) respectively in all sampling periods (Table 8). This could be due to the stimulation of exudates from the root of trap crop and ability to cause suicidal germination. Badu-Apraku *et al.*, (2007) stated that host plant resistance is the plant's ability to prevent attachment of the parasite or to kill the attached parasite resulting in reduced emergence. However, the inconsistency in *Striga* emergence in the season could be due to the fact that only a small number of *Striga* emerged, as was seen in the final *Striga* counts at week 14 (Table 8). It was interesting to note that, the higher *Striga* emergence did not show any negative effect on the crops which might be due to pearl millet resistance/tolerance level of the *Striga*. According to Ejeta and Butler (1993), crops such as cowpea and soybean lured *Striga* seed germination but did not support its subsequent growth and development.

#### 5.5 Pearl millet-cowpea intercrop reduced Striga biomass production

From table 9, the analysis indicated significant differences on *Striga* dry weight among all the treatments at 8, 10 and 12 WAP. Higher *Striga* biomass was recorded in sole and MC (2:1) cropping patterns. The greater biomass might be due to initial *Striga* seed bank variations at the site and the more the seed bank the more seeds will germinate with suitable hosts, therefore, translating to greater *Striga* biomass. The greater biomass might also be due to high crop density with high host leading to high number of *Striga* seed germination and later greater biomass. According to Gurney *et al.*, (1999) and Amout (2019), the level of *Striga* biomass on a host influences host productivity, but added that the relationship is non-linear; that is a point is reached where host grain production is independent of parasite biomass. The greater *Striga* 



biomass in Waapp naara variety, sole and MC (2:1) cropping patterns could also be due to variation in soil fertility status of the site as *Striga* thrives well in poor fertile soils. Hence, plots disadvantage with good soil fertility (sole) will have more *Striga* germinating resulting in greater *Striga* biomass compared to the intercrop. The reduction in *Striga* biomass in Naad kohblug variety and MC (1:1) cropping pattern may be attributed to Improved N fixation as a result of cropping pattern which impeded *Striga* growth and development.

Generally, the results indicated reduction of Striga biomass in Naad kohblug variety and MC (1:1) cropping pattern which might be due to the shading effects. This observation is in line with Kureh *et al.*, (2006) and Amout (2019) who reported that reduction maybe due to shading effects from the maize-soybean intercropped plots.

### 5.6 Effect of intercropping on plant height of pearl millet

The present study (Table 4) showed that the height of pearl millet was significantly influenced by the cultivar type and intercrop competition. The differences in plant height as demonstrated by the four pearl millet varieties at 3, 5, 7 and 9 WAP might be as a result of the environmental conditions that favoured the performance of some treatments. As Amout (2019) shows, it is important to select the best adapted resistant cultivar for each location as resistance is often regional and performance depends on environmental conditions as well. It could also be the genetic make-up of the varieties that lead to their differences in height. Naad kohblug treatment effect was superior to all other treatment means in terms of plant height at all sampling periods. This might be due to its ability to mobilize resources for accelerated growth. Any advantage in



biomass production would have resulted in the correct orientation of the leaves for maximum light interception as reported by Alhassan (2000).

The results suggested that there is indeed the existence of genetic differences among the pearl millet varieties the genetic materials belong to different pool. Raouf *et al.* (2009) reported similar results with significant differences in plant height among pearl millet varieties. In accordance with the result, Gozubenli *et al.* (2001) reported a significant variation in the variety for maize cultivar plant height. Presence of *Striga* in the experimental plots did not reduce the height of pearl millet. Although, *Striga* reduces cell elongation and photosynthetic activities contributing to shorter pearl millet internodes and stunted growth. However, these symptoms were not observed in the current experiment. Plots that were intercropped had similar plant height.

### 5.7 Effect of intercropping on leaf area index (LAI) of pearl millet

In the current research (Table 5), LAI showed a growing trend with the increase in plant development up to 7 WAP. The result was a decrease in all treatments that could be ascribed to the drying and senescence of leaves and the transport of photo assimilates from the source (leaves) to the other components of the plant, especially in economic sinks (grains). The reduction may also be as a result of less partitioning of dry matter into leaf production in favour of the principal physiological activities this stage, this demanded dry matter accumulation and storage. Alhassan (2000) and Kombiok (2004) reported similar observation, and this might have been as a result of senescence.



Naad kohblug variety and MC (1:1) cropping pattern comparatively recorded greater LAI during most of the crop life span which is a beneficial trait for improved yield Kumar *et al.* (2010). The higher LAI in Naad kohblug variety and MC (1:1) cropping pattern indicate a greater interception of incoming solar compared to monocrops, and this may also be the reason for increased total stover yield/ha in intercropping systems relative to their monocultural counterparts. These findings disagreed with Filho's (2000) outcomes, which found no important differences in LAI between cowpeacropped sole maize and maize. The Chau and Deshmukh (1993) indicated that a LAI of about 4.6 to 6.0 at flowering was adequate to yield 6 tons/ha of grain.

### 5.8 Effect of intercropping on days to 50% heading of pearl millet

Differences recorded among treatments on days to 50 percent heading might be due to different pearl millet varieties used, with different genetic make-up, or due to environmental conditions within treatments, and/ or inter-specific competition within intercropped pearl millet varieties and cropping patterns (Amout, 2019). The number of days to 50% for treatments ranged from 41 to 48 days. Timely accessibility and appropriate quantities of nutrients, particularly atmospheric N fixation, could have boosted the accumulation of dry matter and improved plant development has endorsed the crop's physiological functions to early flowering as indicated (Khan *et al.* 2008). Waapp naara recorded the greatest (48) on days to 50 percent heading among the pearl millet varieties and Kaanati variety recorded the least (40). The higher value recorded in this study might be due to differences in genotypes used and variation in the levels of *Striga* infestation.



#### 5.9 Effect of intercropping on tiller and productive tiller counts

Tillers per plant have been recognized as the most significant character contributing output (Naeem et al., 1994). Tiller number and grain size are the main elements of output (Kashif and Khalia (2004) and are strongly and favorably associated with grain yield (Akmal et al., (1992). Tillers per plant were identified as most important yield contributing characters (Naeem et al., 1994). Tiller number and grain size are the major yield components (Kashif and Khalia (2004) and it strongly and positively correlated with grain yield (Akmal et al., (1992). The greater tiller number in Akadkom and Naad kohblug in the present study showed (Table 6) that at week 3 and 5 week, respectively the Akad-kom and Naad kohblug varieties respectively, could be the contributing characters for high grain yield. Waapp naara indicated the significant minimum values at week 3 and 5. Pearl millt varietis that show high tiller numbers and low Striga counts might be indicative of genotypes that are less prone to Striga infestation. Between Striga count and productive tiller count there was a significant positive correlation (r = 0.34). Entry Akad-kom and Naad kohblug have high number of productive tiller count and relatively low Striga emergence. The low Striga emergenc by these genotypes might be due to their less susceptibility to Striga infestation.

# 5.10 Pearl millet-cowpea intercrop improved grain and biomass yield

In the current research (Table 11), the variety Naad koblug (12.19) was discovered to be associated with the highest grain weight of 1000 grains. The minimum grain weight was reported in the variety Waapp naara (8.29 g). Naad kohblug variety's elevated



grain weight could have led to its elevated grain yield. The weight of 1000 grains had a direct impact on yield (Singh *et al.*, 2003).

The high grain yield displayed by Akad-kom and Naad kohblug treatments than the other varieties suggest that, there was less competition for nutrients for Akad-kom and Naad kohblug. Also, this may be due to the varietal difference between the varieties, the height of the plant, the number of productive tillers, the length of the panicle, the highest panicle size, the number of grains per panicle and other yield components. Kashif and Khalia (2004) recorded a beneficial immediate impact on grain yield from plant height, flag leaf region, spike length and amount of grains/spike. The greater grain yield also, might be that more photosynthetic products were directed to the production of vegetative parts which contributed to high grain yield.

Generally, the yield of pearl millet in the intercrops (millet-cowpea (1:1)) intercrop was similar to those in Akad-kom and Naad kohblug treatments. This confirmed to the fact that pearl millet components that positively correlated to grain yield were not affected by *Striga*, as *Striga* appeared in both cropping patterns and no symptom of the witch weed were observed. The pearl millet varieties were really tolerant to *Striga* which is in line with Adu *et al.*, (2014) that the newly developed pearl millet genotypes by CSIR-SARI are resistant/tolerant to *Striga* infestation and these genotypes include Akad-kom, Naad kohblug, Kaanati and Waapp naara. In intercrops, the cereal usually has a competitive advantage as they are tall and benefit from maximum photosynthetic active radiation reaching the foliage, so they may not experience declines in yield. The two crops (Pearl millet and cowpea) may have



utilized nutrients from different soil depth, reducing competition for nutrients or nonexistent (Amout, 2019).

Greater *Striga* biomass, cumulative *Striga* emergence and least reduction in *Striga* seed bank in sole crop and MC (2:1) responded with a 3 and 5% reduction in grain yield, respectively compared to MC (1:1). Yield reduction in MC (2:1), and sole crop may be a result of variation in the utilization of resources. Waapp naara variety had the least grain yield due to poor performance in yield components. Akad-kom and 1:1 recorded 6 and 5% greater grain yield compared to Waapp naara and 2:1 among millet varieties and cropping pattern, respectively. The MC (1:1) cropping pattern produced the highest grain yield as a result of its quite higher grain weight. The improved yield under intercrop maybe attributed to maximum resource use.

# 5.11 Relationship between pearl millet agronomic parameters and Striga counts

The effect of intercropping pearl millet varieties and cowpea on linear relationship among pearl millet agronomic parameters was significant. Correlation analysis findings disclosed a positive correlation between grain yield and 1000 grain weight (r = 0.48). Singh *et al.* (2003) recorded a strong direct impact of 1000-grain weight on the yield per plant of grain. This outcome is consistent with the finding of Pearl (2012) who reported in his research a significant correlation between grain yield and 1000 seed weight, plant height and days to mid anthesis. Kashif and Khalia (2004) also revealed positive (P<0.05) correlation and extremely substantial (P<0.01) correlation between grain yield and corn yield elements. Unnikrishnan *et al.* (2004) reported the highest direct positive effect of ear girth on grain yield followed by ear length, plant



height, and weight of 1000 grain. Grain yield negatively correlated with *Striga* emergence (r = -0.42).

The observed correlation obtained with *Striga* parameters probably could be linked to the genetic features of pearl millet varieties. This result is in line with the findings of Amout (2019), who reported significant and negative correlation between maize grain yield and the emergence and damage rating of *Striga*. From the study, susceptible pearl millet variety created an enabling environment for *S. hermonthica* to compete favourably with the crop which depresses the crop growth and subsequent poor yield at harvest, but in contrast, *S. hermonthica* resistant/tolerant pearl millet varieties supported lower *Striga* incidence which lead to greater yield.

# 5.12 Pearl millet-cowpea intercrop enhanced land equivalent ratio

Results show that all intercropping systems had total LER values higher than 1 (Table 16) which means that intercropping was more efficient than single cropping. The fundamental concept of better use of resources in intercropping can explain higher productivity of intercropping over sole cropping (Jackson, 2009). Crop differ in the way they use environmental resources and complement each other and make better use of resources when they grow together than when they are grown separately (Li *et al.*, 2006). Partial LER values for pearl millet varieties and cowpea revealed that pearl millet varieties were more productive. Pearl millet was more productive in Akad-kom and Naad kohblug varieties with MC (1:1) cropping pattern. Overall, based on a relatively higher partial LER for pearl millet varieties over cowpea (Table 16), it may be suggested that pearl millet was the main crop influencing the final productivity of the systems studied. This is further demonstrated by the non-significant variations in



the partial LER for cowpea, which imply that the efficacy of cowpea in the use of accessible resources in pearl millet and cowpea intercrop was not influenced by intercropping processes such as pearl millet varieties. Variety Naad kohblug and cropping pattern MC (1:1) gave a greater total Land Equivalent Ratio (LER) of 1.44 and 1.41 respectively. Abera *et al.* (2005) also observed that, in terms of food production per unit area, the LER values ranged from 1.15 to 1.42 suggesting higher productivity and land use effectiveness of intercropping corn (Zea mays)-climbing bean (*Phaseolus vulgaris*) relative to distinct planting.



### CHAPTER SIX

## 6.0 CONCLUSION AND RECOMMENDATIONS

#### **6.1** Conclusions

It can be concluded that, pearl millet varieties and cropping patterns used in this experiment managed *Striga* by reducing *Striga* emergence, seed bank, and *Striga* biomass resulting to improved grain yield and land equivalent ratios values greater than 1 (LER > 1). Waapp naara variety was more susceptible to *Striga*, with high *Striga* numbers and biomass compared to Kaanati, Akad-kom and Naad kohblug respectively. The pearl millet varieties studied in this research revealed that Akad-kom and Naad kohblug produced the greatest grain yields. Kaanati and Akad-kom were found to be the early maturing varieties which will favour climate smart production.

The MC (1:1) cropping pattern had the least *Striga* numbers and biomass resulting to greatest grain yield compared to MC (2:1). The Land equivalent ratios of Naad kohblug variety and MC (1:1) intercrop were profitable. Postharvest soil analysis showed that the cropping systems used in this trial did not have much influence on soil physico-chemical properties.



# **6.2 Recommendations**

- *Striga* tolerance pearl millet varieties (Akad-kom and Naad kohblug) are recommended in *Striga* infested field in the Sudan Savannah for reduced *Striga* seed bank and improved millet yield.
- Millet-cowpea (1:1) cropping pattern is recommended for improved soil fertility, reduced *Striga* seed bank and sustainable improved yield.
- For best land productivity or LER, smallholder farmers can plant Naad kohblug using MC (1:1) cropping pattern.
- Future cropping system research in the region should focus on evaluation of long term effects of different cropping systems on the soil chemical and physical properties and crop yields





#### REFERENCES

- African Agricultural Technology Foundation (AATF) (2011). Feasibility Study on Striga Control in Sorghum. African Agricultural Technology Foundation, Nairobi: ISBN 9966-775-12.
- AATF. (2006). Empowering African farmers to eradicate *Striga* from maize croplands. *The African Agricultural Technology Foundation*. Nairobi, Kenya. ISBN 9966-775, 17 pp.
- Abdul-Rahaman, I. (2010). Spatial arrangements and time of introducing an intercrop on the productivity of component crops in maize (*Zea mays* L.) -soybean (*Glycine max* (L.) Merrill) intercropping systems. M.Sc. Thesis, KNUST, Ghana. Pp7-9.
- Abera, T., Feyissa, D., and Yusuf, H. (2005). Effects of inorganic and organic fertilizers on grain yield of maize-climbing bean intercropping and soil fertility in western Oromiya, Ethiopia. Tropentag Stuttgart-Hohenheim, and October 11-13.
- Abunyewa, A. A., Osei, C., Asiedu, E. K., and Safo, E. Y. (2005). Integrated manure and fertilizer use, maize production and sustainable soil fertility in sub humid zone of West Africa. *Journal of Agronomy*, **6:** 302-309.
- Addo-Quaye, A. A., Darkwa, A. A., and Olcoo, G.K. (2011). Growth analysis of component crops: In a maize/soybean intercropping system as affected by time of planting and spatial arrangement. ARPN *Journal of Agricultural Biological Science*, 6(6): 34-44.



- Adu, G. B., Abdulai, M. S., Alidu, H. Nustugah, S. K., Buah, S. S., Kombiok, J. M, Obeng-Antwi, K., Abdulai, M. and Etwire, P. M. (2014). Recommended production practices for maize in Ghana. Plant and soil. 295(2): 127-136.
- Agboola, A. A., and Fayemi, A. A. (1971). Preliminary trials on the intercropping of maize with different tropical legumes in Western Nigeria. *Journal of Agricultural Science*. Camb 77: 219-225.
- Akanbelum, A. O. (2017). Effectiveness of maize-soybean intergration in managing the effects of *Striga hermonthica* (Del.) Benth in the Sudan/Guinea savannah zone of Ghana. M.Phil. Thesis, Faculty of Agric, UDS, Ghana. Pp10.
- Akmal, M., Naeem, M., Nasim, S., and Shakoor, A. (1992). Performance of different pearl millet genotypes under rain fed conditions. *Journal of Agricultural Science*, **30**: 54-56.
- Akromah, R. (2012). An Integrated Conservation and Use Plan for Cowpea, Sorghum,
  Millet, and Yam for Ghana. Paper presented at the joint consultative meeting
  organised by the Council for Scientific and Industrial Research (CSIR) and
  Global Crop Diversity Trust (GCDT) on: Improving Linkages from
  conservation to use of food crop in West Africa. 13-15 March 2012. Accra,
  Ghana.
- Alhassan, S. (2017). Selection of mutants of pearl millet (*Pennisetum glaucum* L.) with improved agronomic traits in M<sub>4</sub> generation. B.Sc. Dissertation, UDS, Ghana. Pp 5-8.
- Alhassan, A. Y. (2000). Effect of seedbed type and different intercrop densities of soya bean (*Glycine max*) and pigeonpea (*Cajanus cajan*) on the



performance of sorghum (*Sorghum bicolor*) in the Guinea Savannah zone of Northern Ghana. Ph.D. Thesis, University of London (Imperial College at Wye). Pp 12-19

- Aliyu, B. S., and Emechebe, A. M. (2006). Effect of Intra-and inter-row mixing of sorghum with two varieties of cowpea on host crop yield in a *Striga hermonthica* infested field. *African Journal of Agricultural Research*, 1(2), 024-026,
- Alumira, J., and Rusike, J. (2005). The Green Revolution in Zimbabwe. *Journal of Agricultural and Development Economics*, **2** (1):51-65.
- Aly, R. (2007). Conventional and biotechnological approaches for control of parasitic weeds. Invitro Cell. Dev. *Biol- Plant*, **43**:305-316.
- Amout, A. D. (2019). Effect of maize-soybean intercrop on *Striga hermonthica* (Del.)Benth seed bank, crop growth and yield in the Bawku west district of the upper east region of Ghana. M.Phil. Thesis, Faculty of Agric, UDS, Ghana. Pp 80-84.
- Amudavi, D., Khan, Z., and Pickett, J. (2007). Enhancing the Push-Pull strategy. *LEISA Magazine*, **4**: p 23.
- Anders, M. M., Potdar, M. V., and Francis, C. A. (1996). The significance of Intercropping in cropping systems. In: Ito, O., Johansen, C., Adu-Gyamfi, J.J., Katayama, K., Kumar, J.V.D., Rao, K. and Rego, T.J. (Eds.). Dynamics of roots and nitrogen in cropping systems of the semi-arid tropics. Japan International Research Center for Agricultural Sciences. International Agricultural Series No. 3 Ohwashi, Tsukuba, Ibavaki 305, Japan



- Andersson, J., and Halvarsson, M. (2011). The economic consequences of *Striga hermonthica* in maize production in Western Kenya. Swedish University of Agricultural Sciences, Agricultural Programme-Economics and Management Degree thesis No. 669, Uppsala, pp. 12-24.
- Andre, B. (2008). Overview of the sudano-sahelian zone of West Africa. Integrated Soil Fertility Management Options for Agricultural Intensification in the Sudano-Sahelian Zone of West Africa. Pp 2-33.
- Andrews, D. J., Rajewski, J. F., and Kumar, K. A. (1993). Pearl millet: New feed grain crop.199-208. In: Janick, J. and Simon, J. E. (Eds.), new crops. Wiley, New York.
- Angarawai, I. I., Kadams, A. M., and Bello, D. (2008). Gene Effects Controlling Heritability of Downy Mildew Resistance in Nigerian Elite Pearl Millet Lines, 5.
- Ariga, E. S., and Berner, D. K. (2001). Response of *Striga hermonthica* seeds to different germination stimulants concentration phytopathology p.1401.
- Asungre, A. P. (2014). Characterisation of pearl millet (*Pennisetum glaucum* (L) R.BR) germplasm in Ghana. M.SC. Thesis, KNUST, Ghana. Pp5-13.
- Atera, E. A., Itoh, K., Azuma, T., and Ishii, T. (2012). Farmers' perspectives on the biotic constraint of *Striga hermonthica* and its control in western Kenya: Farmers' views of *Striga* and its control. *Weed Biology and Management*, 12 (1), 53–62.



- Ayman, A. A., Dafalla, D. A., Hassan, Y. R., and Lubna, E. K. (2014). Effects of Some Formulations of Chlorsulfuron, On *Striga* Control and Sorghum Yield. *International Journal of Life Sciences Research*, 2: 186-187.
- Babiker, A. G. T. (2007). *Striga*: The spreading scourge in Africa: Regulation of Plant growth and Development, 42: 75-87.
- Badu-Apraku, M. O., Akoroda, M., and Quin, F. M. (2007). Ibadan, Nigeria: International Institute of Tropical Agriculture. Strigol induced germination of *Striga asiatica. Plant Physiology.* 88:360-364.
- Barbosae Silva, P. I., Lima e Silva, P. S., de Oliveira, O. F., and deSousa, R. P. (2008). Planting times of cowpea intercropped with corn in the weed control. *Revista Caatinga (Mossoró, Brasil)* 21(1):114-118.
- Benites, J. R., McCollum, R. E., and Naderman, G. C. (1993). Production efficiency of intercrops relative to sequentially planted sole crops in a humid tropical environment. *Field Crops Research*. **31**:2–17.
- Berner, D. K., Winslow, M. D., Awad, A. E Cardwell, K. F., Mohan Raj, D. R., and Kim, S. K. (1997). *Striga* Research Methods—A manual, The IITA *Striga* Research Group for The Pan African *Striga* Control Network (PASCON) International Institute of Tropical Agriculture PMB 5320, Ibadan, Nigeria.
- Berner, D. K., Kling, J. G., and Singh, B. B. (1996). Striga Research and Control Perspective from Africa. IITA Research, 13:15-21.
- Boyer, J. S. (1982). Plant productivity and environment: In Sanchez, A. C., Subudhi,P. K., Rosenow, T. D., and Nguyen, H. T. (2002). Mapping QTLs associated



with drought resistance in sorghum (*Sorghum bicolor* L. Moench). Plant Molecular Biology 48: 713. Kluwer Academic Publishers.

- Boyetchko, S. M. (1999). Innovative application of microbial agents for biological weed control. In: Mukerji, K.G., Chamola, B.P. Updahyay, R.K. (Eds.), Biotechnological Approaches in Biocontrol of Plant Pathogens. Kluwer academic/ Plenum, New York, pp. 74-96.
- Bremner, J. M., and Mulvancy, C. S. (1982). Total nitrogen. In: Page, A. L., Miller, R.H. and Keeney, D.R. (Eds.). Methods of soil analysis. Part 2. Chemical and microbiological properties. American Society of Agronomy and Soil Science Society of America, Madison Wisconsin Inc. pp. 594 –623.
- Brintha, I., and Seran, T. H. (2009). Effect of Paired Row Planting of Radish (*Raphanus sativus* L.) Intercropped with Vegetable Amaranths (*Amaranths tricolor* L.) on Yield Components of Radish in Sandy Regosol. J. Agric. Sci, 4: 19-27.
- Brown, H. B. (1935). Effect of soybean on corn-yields. Louisiana. *Exp. Agric*. **265**:30-31.
- Caporali, F., Campiglia, E., Paoline, R., and Mancinelli, R. (1998). The effect of crop species, nitrogen fertilization and weed on winter cereal/pea intercropping. *Ita*. *J. Agron*, **2**: 1-8.
- Burgarella, C., Cubry, P., Kane, N. A., Varshney, R. K., Mariac, C., Liu, X., and Vigouroux, Y. (2018). A Western Sahara centre of domestication inferred from pearl millet genomes. *Nature Ecology and Evolution*, **2** (9): 1377–1380.



- Camara, K. M., Payne, W. A., and Rasmussen, P. E. (2005). Long-term Impacts of Sorghum and Millet Research in West and Central Africa (WCA). *Agron J.* 95: 828–835.
- Carboso, C., Ruyster-Spira, C., and Bouwmeester, H. J. (2010). *Strigolactones* and root infestation by plant-parasitic *Striga*, *Orobanche* and *Phelipanche spp*. *Plant Sci*, **180**:415-420.
- Carsky, R. J., Berner, D. K., Oyewole, B. D., Dashiell, K., and Schulz, S. (2000). Reduction of *Striga hermonthica* parasitism on maize using soybean rotation. *International Journal of Pest Management*, **46**:116–119.
- Chalka, M. K., and Nepalia, V. (2006). Nutrient uptake appraisal of maize intercropped with legumes and associated weeds under the influence of weed control. *Indian Journal of Agricultural Research*, **40**:87 90.
- Charles-Marie, M. (1992). The tropical vegetable garden: Principles for improvement and increased production and application to the main vegetable types. Macmillan press. Pp 514.
- Chau, N. M., and Deshmukh, P. S. (1993). Net assimilation rate during grain filling and grain yield in relation to nitrogen application. *New Botanist*, **16**: 263-265.
- Chivinge, O. A., Kasembe, E., Mariga, I. K., and Mabasa, S. (2001). The effect of different cowpea cultivars on witch weed and maize yield under dry land conditions. *The BCPC conference: weeds. 2001, volume 1 and 2.* Brighton, UK, Pp 13-15.



- Clerget, M. (2007). The implications of climate change for crop yields, global food supply and androgenesis in *Nicotiana tabacum* L. *Korean Journal of Breeding Science*, **21**: 256-262.
- Dahmardeh, M., Ghanbari, A., Syahsar, B. A., and Ramrodi, M. (2010). The role of intercropping maize (*Zea mays* L.) and cowpea (*Vigna unguiculata* L.) on yield and soil chemical properties. *African Journal of Agricultural Research*, 5(8):633-635.
- Dahmardeh, M., Ghanbari, A., Syasar, B., and Ramroudi, M. (2009). Effect of intercropping maize with cowpea on green forage yield and quality evaluation. *Asian Journal of Plant Science*, 8(3):236-238.
- Dawud, M. A., Ignatius, I. A., Pangarayi, B. T., Kwadwo, O., John, S. Y. E., and Beatrice, E. I. (2017). Farmers' Production Constraints, Knowlegde of Striga and Preferred Traits of Pearl Millet in Jigawa State, Nigeria. Global Journal of Science Frontier Research: *D Agriculture and Veterinary*, **17** (3): 23–28.
- Debieu, M., Kanfany, G., and Laplaze, L. (2017). Pearl Millet Genome: Lessons from a Tough Crop. Trends in Plant Science, **22(11)**: 911–913.
- De Groote, H., Rutto, E., Odhiambo, G., Kanampiu, F., Khan, Z., Coe, R., and Vanlauwe, B. (2010). Participatory evalutaion of integrated pest and soil fertility management options using ordered categorical data analysis. Ag. Sys. doi:10.1016/j.agsy.2008.12.005.
- Dugje, I. Y., and Ngala, A. L. (2012). Influence of cowpea planting date and phosphorus levels on *Striga infestation* and performance of pearl millet in



mixture with cowpea in a Nigerian Sudan savanna. *African Journal of Plant Science and Biotechnology*, **6(1)**, 39-42.

- Dugje, I. Y., Kamara, A. Y., and Omoigui, L. O. (2006). Infestation of crop fields by Striga species in the savanna zones of northeast Nigeria. Agriculture Ecosystem Environment, 116:252-253.
- Dzomeku, I. K., and Murdoch, A. J. (2007). Farmer participatory evaluation of planting date and urea on *Striga hermonthica* Infestation in sorghum. In: Proceedings of the National Conference on Participatory Agricultural Research and Development-Innovative Participatory Research and Development: The Farmer at the Centre Stage.pp. 264-271.
- Egley, G. H., Eplee, R. E., and Norris, R. S. (1990). Discovery and testing of ethylene as a witchweed germination stimulant. In: PF Sand, RE Eplee, and RG Westbrooks (Eds). Witch weeds Research and Control in the United States. Weed Science Society of America Campaign, 39-44.
- Ejeta, G. (2007). The Striga scourge in Africa: a growing pandemic. In Ejeta, G., and Gressel, J. (Eds). Integrating New Technologies for Striga Control. World Scientific Conference, Singapore, pp. 4-15.
- Ejeta, G., and Butler, J. G. (1993). Host-parasite interactions throughout the *Striga* life cycle and their contribution to *Striga* resistance. *Afr. Crop Science Journal*, 1:78-199.
- Ejeta, G., Hassen, M. M., and Mertz, E. T. (1987). In vitro digestibility and amino acid composition of Pearl millet (*Pennisetum typhoides*) and other cereals. Proc. *Natl. Acad. Sci*, 84:6017–6017.



- Emechebe, A. M., Ellis-Jones J., Schulz, S., Chikoye, D., Douthwaite, B., Kureh, I., Tarawali, G., Hussaini, M. A., Kormawa, P., and Sanni, A. (2004). Farmers' perception of the *Striga* its control in northern Nigeria. *Exp. Agric*. **40**:215-232.
- Esilaba, A. O. (2008). Options for *Striga* management in Kenya. Kenya Agricultural Research Institute, Nairobi, Kenya.
- Ezeibekwe, I. O., Anyaegbu, P.O., Amachi, E.C.C.C., and Omaliko, C.P.E. (2009).Cassava production sytsems improved with groundnut and poultry manure.Abuja, Nigeria: Report and Opinion, 4: p 243.
- Fadelmola, M. E., Elkhalil, E. B. A., Abbas, E. M. E., and Adams, M. A. (2014). International Working Paper Series: Innovations for sustainable production and utilizations of Pearl millet in drought prone areas of North Kordofan State-Sudan. Field Crop Research 34: 356-380.
- FAO, (2005). FAO Database results FAO, Islamabad, Pakistan.
- FAO, (2008). Physiological responses of orthosiphon stamineus plantlets to gamma irradiation. Am-Eurasian. *Journal of Sustainable Agriculture*, **2(2)**: 136-148.
- FAOSTAT. (2016). Food and Agriculture Organization of the United Nations. Retrieved September 7, 2018, from <u>http://www.fao.org/faostat/en/#data/QC</u>

FAOSTAT. (2015). Food and Agriculture Organization of the United Nations.

- Fasil, R., and Wondimu, B. (2001). Striga hermonthica Control through long term Crop Rotation in Sorghum –based Cropping System in Northern Ethiopia. pp 167-174.
- Fasil, R., and Verkleij, J. A. (2007). Cultural and cropping systems approach for *Striga* management-a low cost alternative option in subsistence farming. In:



Ejeta, G. and Gressel, J. (Eds). Integrating New Technologies for *Striga* Control: Towards Ending the Witch-hunt. World Scientific Publishing Co., Singapore. pp. 230-239.

Filho, J. M. L. (2000). Physiological Responses of maize and cowpea intercropping. *Pesq. Brasilia*, 35 (5):915-921.

Fisher, N. M. (1977). Studies in Mixed Cropping. Exp. Agric, 13: 169-176.

- Francis, C. A. (1989). Biological efficiency in multiple cropping systems. *Adv. Agro*, **42**:1-41.
- Franke, A. C., Ellis-Jones, J., Tarwali, G., Schulz, S., Hussaini, M. A., Kureh, I., White, R., Chikoye, D., Douthwaite, B., Oyewole, B. D. and Olanrewaju, A. S. (2005). Evaluation and scaling-up integrated *Striga hermonthica* control technologies among farmers in northern Nigeria. *Crop protection*, 1:8-15.
- Fujita, K., and Ofosu-Budu, K. G. (1996). Significance of Intercropping in Cropping Systems. pp. 19-40. In: O. Ito, C. Johansen, J. J. Adu-Gyamfi, K. Katayama, J. V. D. K. Kumar Rao and T. J. Rego (Eds.). Dynamics of Roots and Nitrogen in Cropping Systems of the Semi-Arid Tropics. Japan International Research Center for Agricultural Sciences. International Agricultural Series No. 3 Ohwashi, Tsukuba, Ibavaki 305, Japan.
- Gardner, F. P., Pearce, R. B., and Mitchell, R. L. (1985). Biological Nitrogen Fixation.In: Physiology of crop plants. Iowa State University Press. Ames, Iowa, pp: 132-155.
- Garba, M., and Renard, C. (1991). Biomass production, yields and water use efficiency in some pearl millet/legume cropping systems at Sadore, Niger.



Proceedings of the Niamey Workshop, February 1991. IAHS Publ. No. **199**: 433-440.

- Gbehounou, G., and Adongo, E. (2002). Trap crops of *Striga hermonthica*: invitro identification and effectiveness in situ. *Crop protection*, **22**:397-402.
- Gethi, J. G., and Smith, M. E. (2004). Genetic responses of single crosses of maize to Striga hermonthica (Del.) Benth and Striga asiatica (L.) Kuntze. Crop Sci, 44: 2069- 2076.
- Gozubenli, H., Ulger, A. C., and Sener, O. (2001). The effect of different nitrogen doses on grain yield and yield related characters of some maize genotypes grown as second crop. *Journal of agricultural Faculty*, **16**: 39-45.
- Gurney, A. L., Press, M. C., and Scholes, J. D. (1999). Infection and Density Influence the Response of Sorghum to the Parasitic Angiosperm *Striga hermonthica*. New Phytologist, **143**: 575-579.
- Gwata, E., Wofford, D., Pfahler, P., and Boote, K. (2003). Pollen morphology and in vitro germination characteristics of nodulating and nonnodulating soybean (*Glycine max* L.) genotypes. *Theoretical and Applied Genetics*, **106** (5): 838-840.
- Gworgwor, N.A (2002) The use of legume trap crops for control of *Striga hermonthica* (Del.) Benth in sorghum (*Sorghum bicolor* L. Moench) in northern Nigeria, Meded Rijksuniv Gent FakLandbouwkd Toegep Biol Wet., 67 (3): 421-30.



- Hauggaard-Nielsen, H., Ambus, P., and Jensen, E. S. (2001b). Temporal and spatial distribution of roots and competition for nitrogen in pea–barley intercrops. A field studies employing 32 techniques. *Plant Soil*, **236**:68–72
- Hearne, S. J. (2009). Control the *Striga conundrum*. *Pest Management Sci*, **65**:605-613.
- Helmke, P. A., and Sparks, D. L. (1996). Methods of Soil Analysis. Part 3. Chemical methods -Soil Science Society of America. Book series No. 5. Madison, Wisconsin, USA.
- Hesammi, E. (2013). *Striga* and Ways of Control. *Intl. J.Farm and Alli.Sci*, **2**(3):52-54.
- Hess, D. E., Ejeta, G., and Butler, L. G. (1992). Selecting sorghum genotypes expressing a quantitative biosynthetic trait that confers resistance to *Striga*. *Phytochemistry*, **31**: 494-495.
- Hess, D. E., and Ejeta, G. (1987). Effect of cultural treatment on infestation of *Striga hermonthica* (L.) Benth (Scrophulariaceace). In: Weber HC and Forstreuter W (Eds.). Proceedings of the fourth international; symposium on parasitic flowering plants. Phillips University, Marburg Germany, p: 368-373.
- Hess, D. E., and Dodo, H. (2003). Potential of sesame to contribute to integrated control of *Striga hermonthica* in the West African Sahel. *Crop Protect*, 23:515-522.
- Hesse, D. E., Ejeta, G., and Butler, L. G. (1992). Selecting sorghum genotypes expressing a quantitative biosynthetic trait that confers resistance to *Striga*. *Phytochemistry*, **31**:494-497.



- Hook, J. E., and Gascho, G. J. (1988). Multiple Cropping for Efficient Use of Water and Nitrogen. pp. 9-20. In: Hrgrofe, W.L. (Ed.) Cropping Strategies for Efficient Use of water and nitrogen. ASA Special Publication Number 51. American Society of Agronomy, Inc., Madison, Wisconsin, USA.
- Hulugalle, N. R., and Lal, R. (1986). Soil water balance in intercropped maize and cowpea grown in a typical hydromorphic soil in Western Nigeria. *Agron J*, 77: 88-90.
- ICRISAT. (2013). Bulletin of the tropical legumes project 22, http://www.icrisat .org/ tropical - legumesII/pdfs/TL-II-Decemeber-22.pdf.
- Ikie, F. O., Schulz, S., Ogunyemi, S., Emechebe, A. M., Togun, A. O., and Berner, D. K. (2006). Effect of soil sterility on soil chemical properties and sorghum performance under *Striga* infestation. *World Journal of Agricultural Sci*ence, 2(4):369-370.
- IUSS Working Group World Reference Base (2006). World reference base for soil resources 2006. 2nd edition. International soil classification system for naming soils and creating legends for maps. World Soil Resources Reports No. 103. FAO, Rome.
- Jackson J. C. (2009). Protein nutritional quality of cowpea and navy bean residue fraction. *Africa Journal of Food Nutritional Science*, **2**:769-776.
- Jamil, M., Charnikhova, T., Cardoso, C., Jamil, T., Ueno, K., Verstappen, F., and Bouwmeester, H. J. (2011). Quantification of the relationship between strigolactones and *striga hermonthica* infection in rice under varying levels of



nitrogen and phosphorus. *Weed Research*, 51: 373–385. https://doi.org/10.1111/j.1365-3180.2011.00847.x

- Jukanti, A. K. ., Gowda, C. L. L., Rai, K. N., Manga, V. K., and Bhatt, R. K. (2016). Crops that feed the world 11. Pearl Millet (*Pennisetum glaucum* L.): an important source of food security, nutrition and health in the arid and semi-arid tropics. *Food Security*, 8 (2): 307–329.
- Kanampiu, F.K, Kabamble, V., Massawe, C., Jasia, L., Friesen, D., Ransom, J. K., and Gressel, J. (2003). Multi-site, multi-season field tests demonstrate that herbicide seed-coating, herbicide-resistance maize controls *Striga spp.* and increases yield in several African countries. *Crop Prot*, **22**: 698 - 705.
- Kariaga, B. M. (2004). Intercropping maize with cowpeas and beans for soil and water management in Western Kenya. Proceedings of the 13th International Soil Conservation Organization Conference, July 2004, Conserving Soil and Water for Society, Brisbane pp. 1-4.
- Kasei, C. N. (2001). Agroclimatic constraints on sorghum and millet production in the Upper East Region of Ghana. Presentation at the sorghum and millet transplanting workshop march 2001, held at Savannah Agricultural Research Institute (SARI), Nyankpala, Ghana.
- Kashif, M., and I. Khalia, I. (2004). Heritability, correlation and path coefficient analysis for some metric trait in wheat. *International Journal of Agriculture* and Biology, 6(1): 139-141.
- Keating, B., A. and Carberry, P. S. (1993). Resource capture and use in intercropping: Solar radiation. *Field Crops Research*, **34**:273-301.



- Kihara, J., Martius, C., Bationo, A., and Vlek, P. L. G. (2011). Effects of tillage and crop residue application on soybean nitrogen fixation in a tropical ferralsol. *Journal of Agriculture*, 1:24-35.
- Khan, Z. R., Hassanali, A., Pickett, J. A., Wadhams, L. J., and Muyekho, F., (2003). Strategies for Control of Cereal stemborers and Striga weed in Maize-based Farming Systems in Eastern Africa involving 'Push-Pull' and allelopathic tactics, respectively, African Crop Science Conference Proceedings, Uganda, vol. 6. 603-607.
- Khan, Z. R., Hassanali, A. O., Overholt, W., Khamis, T. M., Hooper, A. M., Pickett, J. A., Wadhams, L. J., and Woodcock, C. M. (2002). Control of witch weed *Striga hermonthica* by intercropping with Desmodium spp. and the mechanism defined as allelopathic. *Journal of Chemical Ecology*, 28: 9 Pp.
- Kombiok, J. M (2004). Tillage and cropping systems effects on soil moisture, nitrogen fixation and yield of cowpea intercropped with maize in Northern Ghana. *Ghana Journal of Agricultural. Sci*ence, **34**, 108-109
- Konate, A. (1986). Striga in Mali. In: Proceedings of the FAO/OAU All African Government Consultation on Striga Control, 20-24 Oct. 1986, Maroua, Cameroon, pp. 59-60.
- Kumar, A., Singh, D. P., Singh, P, Chaudhary, B. D Thakral, S. K., and Sharma, K. D. (2010). Difference in pant growth, dry matter partitioning, yield and water use efficiency of mungbean x black gram hybride under rainfed conditions. *Indian Journal of Plant Physiology*, **15**(3): 294-2935.



- Lagoke, S. T. O., Parkinson, V., and Agunbiade, R. M. (1991). Parasitic weeds and control methods in Africa. In: S.K. Kim (Ed.), Combating *Striga* in Africa.
  Proceedings, Workshop organized by IITA, ICRISAT and IDRC, 22-24
  August 1988, IITA, Ibadan, Nigeria, pp. 150.
- Lagoke, S. T. O., Parkinson, V., and Agunbiabe, R. M. (1988). Page 3-12. In: Proceedings of the International Workshop, Ibadan .22-24 August 1988, and Ibadan, Nigeria. International Institute of Tropical Agriculture, International Crops Research Institute for Semi-Arid Tropics and International Development Research Centre.
- Li, C. D., Fatokun, C. A., Ubi, B., Singh, B. B., and Scoles, G. J. (2006). Determining genetic similarities and relationships among cowpea breeding lines and cultivars by microsatellite markers. *Crop Sci*, 41:189-197.
- Lithourgidis, A. S., Dordas, C. A., Damalas, C. A., and Vlachostergios, D. N. (2011). Annual Intercrops: An Alternative Pathway for Sustainable Agriculture, *Australian Journal of Crop Science*, Volume **5:** 33 pp.
- Lopez-Raez, J. A., Charnikhova, T., and Gomez-Roldan, V. (2008). Tomato Strigolactones are derived from carotenoids and their biosynthesis is promoted by phosphate starvation. *New Phytologist*, **178**:865–873.
- Lopez Granados, F., and Garcia, T. L. (1999). Longevity of crenate broom rape (*Orobanche crenata*) seed under soil and laboratory conditions. *Weed Science*, 47: 161-166.



- MacOpiyo, L., Vitale, J., and Sanders, J. (2010). An exante assessment of a *Striga* control programme in East Africa. Kilimo Trust, pp. Sustainable Agriculture Research; Canadian Center of Science and Education, **2** (2013), 8–22.
- Maiti, R., and Rodriguez, H.G. (2010). Pearl millet: potential alternative for grain and forage for livestock in semi-arid regions of Mexico. IJBSM, **1(1)**: 45-47.
- Mangat, V. K. (1992). Stability analysis of grain yield in Pearl millet using standard variety means as environmental index. *Indian Journal of Genetics and plant breeding* 52:112-113.
- Manning, K., Pelling, R., Higham, T., Schwenniger, J.L., and Fuller, D. Q. (2011).
  4500-Year old domesticated pearl millet (*Pennisetum glaucum*) from the Tilemsi Valley, Mali: new insights into an alternative cereal domestication pathway. Journal of Archaeological Science, 38: 312–322.
- Martel, E., De Nay, D., Siljak-Yakovlev, S., Brown, S., and Sarr, A. (1997). Genome size variation and basic chromosome number in Pearl millet and fourteen related *Pennisetum* species. *J. Hered.* 88:140–142.
- Mashingaidze, A. B. (2004). Improving weed management and crop productivity in maize systems in Zimbabwe. Ph.D. thesis, Wageningen University. 205p.
- Matusova, R., Rani, K., Verstappen, F.W.A., Franssen, M.C.R., Beale, M.H., and Bouwmeester, H. J. (2007). The strigolactone germination stimulants of the plant- parasitic *Striga* and Orobanche spp. are derived from the carotenoid pathway. *Plant Physiology*, **139**: 920- 934.
- Mbwaga, A. M., Massawe, C. R., Kaswende, A. M., and Hella, J. P. (2001). On-farm verification of maize/cowpea intercropping on the control of *Striga* under



subsistence farming. Seventh Eastern Africa regional maize conference. pp. 166-167.

- Mead, R., and Willey, R. W. (1980). The concept of 'Land Equivalent Ratio' and advantages in yields from intercropping. *Exp. Agric.* **16**:218–225.
- Midega, C. A. O., Khan, Z. R., Amudavi, D. M., Pittchar, J., and Pickett, J.A. (2010).
  Integrated management of *Striga hermonthica* and cereal stem borers in finger millet (*Eleusine coracana* (L.) Gaertn.) Through intercropping with *Desmodium intortum. International Journal of Pest Management*, **56**:146-150.
- Mignouna, B. D., Abdoulaye, T., Kamara, A., and Oluoch, M., (2013). Baseline study of smallholder farmers in *Striga*-infested maize and cowpea-growing areas of northern Nigeria. International Institute of Tropical Agriculture, Ibadan, Nigeria. 61 pp.
- Mongi, H. O., Uriyo, A. P., Sudi, Y. A., and Singh, B. R. (1976). An appraisal of some intercropping methods in terms of yield, response to applied phosphorus and monetary return from maize and cowpea. East Afr. Agric. For. J. 42:68-69.
- Motsara, M. R., and Roy, R. N. (2008). Guide to laboratory establishment for plant nutrient analysis. FAO of the UN Rome. pp 407-412.
- Mucheru-Muna, M., Pypers, P., Mugendi, D., Kung'u J., Mugwe, J., Merckx R., and Vanlauwe, B. (2010). Staggered maize–legume intercrop arrangement robustly increases crop yields and economic returns in the highlands of Central Kenya. *Field Crops Research*, **115**: 132–139.



- Mugwe, J., Mugendi, D. N., Mucheru-Muna, M., and Kung'u, J. (2011). Soil inorganic N and N Uptake by maize following application of legume biomass, tithonia, manure and mineral fertilizer in Central Kenya. A. Bationo et al. (Eds.), Innovations as Key to the Green Revolution in Africa, pp 607-612.
- Mukhwana, E. J., Woomer, P. L., Okalebo, J. R., Nekesa, P., Kirungu, H., and Njoroge, M. (2002). Best-Bet Comparison of Soil fertility management recommendations in Western Kenya: Independent Testing by N.G.O's Project proposal funded by the Rockefeller Foundation. Odhiambo, G.D. and Ariga, E.S., (2001). Effects of Intercropping Maize and Beans on *Striga*.
- Mumera, L. M., and Below, F. E. (1993). Role of nitrogen in resistance to *Striga* parasitism of maize.In: Esilaba AO, F Reda, Ransom JK, WondimuBayu, GebremehdinWoldewahid and Beye-neshZemichael. Integrated Nutrient Management Strategies For Soil Fertility Improvement and *Striga* Control in Northern Ethiopia. *African Crop Science Journal*, 8 (4): 405-409.
- Muoneke, C. O., Ogwuche, M. A. O., and Kalu, B. A. (2007). Effect of maize planting density on the performance of maize/soybean intercropping systems in a Guinea savannah agroecosystem. *Afrrican Journal of Agricultural Research*, 2: 667-677.
- Murdoch, A. J., and Kunjo, E. M. (2003). Depletion of natural soil seed banks of Striga hermonthica in West Africa under different integrated management regimes. Aspects of Applied Biology, 69: 261-268.



- Musselman, L. J. (1987). Taxonomy of witch weeds. Pages 3-12. In Parasitic weeds in agriculture volume 1: *Striga*. CRC Press, Inc., Boca Raton, Florida, U.S.A. 318 pp.
- Nambiar, V. S., Dhaduk, J., Sareen, N., Shahu, T., and Desai, R. (2011). Potential Functional Implications of Pearl millet (*Pennisetum glaucum*) in Health and Disease. *Journal of Applied Pharmaceutical Science*, **6**: 214-226.
- Ndwiga, J., Pittchar, j., Musyoka, P., Nyagol, D., Marechera, G., Omanya, G., and Oluoch, M. (2013). Integrated *Striga* Management in Africa Project.
  Constraints and opportunities of maize production in Western Kenya: a baseline assessment of *Striga* extent, severity and control technologies. Integrated *Striga* Management in Africa (ISMA). 35 pp.
- Naeem, M., Qair, G., Hussain, M., Nasim, S., and Shskoor, A. (1994). Yield potential of pearl millet cultivars under rainfed conditions of Pakistan. FLCG News letter, **29**: 1-3.
- Nelson, D. W., and Sommers, L. W. (1982). Total carbon, organic carbon and organic matter. In: Page, A.L., Miller, R.H and Keeney, D.R. (Eds.). Methods of soil analysis. Part 2. Second edition. Chemical and microbiological properties. American Society of Agronomy and Soil Science Society of America. Madison, Wisconsin USA. Pp 303-300.
- National Research Council (NRC), (1996). Millet Post-Harvest Operation food and Agriculture organization of United States, 04/05/2001. (ed.) AGSI/FAO: Danilo Mejia (Technical), Beverly Lewis (Language and Style), 1-2.



- Nouri, M., Drew, J. L., Stephen, C. M., Tom, D. G., and Rob, H. (2003). Pearl Millet and Grain Sorghum Yield Response to Water Supply in Nebraska. Alternative crops. *Agronomy Journal*, **95**:1618-1624
- Odendo, M., Bationo, A., and Kimani, S. (2011). Socio-economic contribution of legumes to livelihoods in sub-Saharan Africa. In: A. Bationo *et al.* (eds.), Fighting Poverty in Sub-Saharan Africa: The Multiple Roles of Legumes in Integrated Soil Fertility Management, Media B.V. 2011. pp. 29-45. DOI 10.1007/978-94-007-1536-3\_8, © Springer Science+Business
- Ofori, F., and Stern, R. W. (1987). Maize/cowpea intercrop system: Effect of nitrogen fertilizer on productivity and efficiency. *Field Crops Research*, **14**:249-260.
- Ogindo, H.O. and Walker, S. (2005). Comparison of measured changes in seasonal soil water content by rained maize-bean intercrop and component cropping in semi-arid region in South Africa. *Phys. Chem. Earth.* **30**(**11-16**):801-806.
- Okogun, J. A., Sanginga, N., Abaidoo, R. C., Dashiell, K. E., and Diels, J. (2005). On –farm evaluation of biological nitrogen fixation potential and grain yield of Lablab and two soybean varieties in the northern Guinea savannah of Nigeria. *Nutrient Cycling in Agro-ecosystems*, **73**:267–275.
- Olsen, S. R.and Sommers, L. E. (1982). Phosphorus. In: Page, A.L., Miller, R.H. and Keeney, D.R. (Eds.). Methods of soil analysis. Part 2. Chemical and microbiological properties. Second edition. American Society of Agronomy and Soil Science Society of America, Madison, Wisconsin USA. pp. 405-429.
- Oswald, A. (2005). *Striga* control technologies and their dissemination. *Crop Protection*, **24**: 333–342.



- Oswald, A., and Ransom, J. K. (2001). *Striga* control and improved farm productivity using crop rotation. *Crop Protect.* **20**:115-120.
- Oswald, A., Ransom, J. K., Kroschel, J., and Sauerborn, J. (2002). Intercropping controls *Striga* in maize based farming systems. *Crop Prot*, 21:368–373.
- Page, A. L., Miller, R. H., and Keeney, D. R. (1982). Methods of soil analysis. Part 2.Chemical and microbiological properties. 2ndedition. Agronomy series No.9, Madison, WI
- Parker, C. (2012). Parasitic Weeds: A World Challenge. Weed Science, 60, 269–276.
- Parker, C., and Riches, C. R. (1993). *Parasitic weed of the world: biology and control*.Cab international, Wallingford, Oxon, UK Pp 507-510.
- Pearl, K. (2012). Evaluation of newly released maize maize varieties inGhana for yield and stability under three nitrogen application rate in two agro-ecological zones.
  Thesis submitted to the School of Graduate Studies, KNUST, in partial fulfillment of the requirement for the Degree of Masters of Science in Agronomy (Plant breeding) pp. 1-85.
- Pennisi, E. (2010). "Armed and Dangerous". Science, 327 (5967): 804-805.
- Pieterse, A. H., and Verklerj, J. A. C. (2001). Effect of soil conditions on *Striga* development - A review. In: Ransom JK, Musselman LJ, Worsham AD, Parker C (Eds) *Proceedings of the 5th International Symposium on Parasitic Weeds*, CIMMYT, Nairobi, pp 330-338.
- Quaye W., Yawson I., Yawson R. M., and Williams I. E. (2009). Acceptance of biotechnology and social-cultural implications in Ghana. *African Journal of Biotechnology*, 8: 1997-2004.



- Rai, K. N., Gupta, S. K., Bhattacharjee, R., Kulkarni, V. N., Singh, A. K., and Rao, A.
  S. (eds.). (2009). Morphological characteristics of ICRISAT-bred Pearl Millet
  Hybrid Seed Parents. International Crops Research Institute for the Semi-Arid
  Tropics. Patancheru 502 324, Andhra Pradesh, India. 175 pp.
- Ramaiah, K. V., Parker, C., Vasudeva Rao, M. J., and Musselman, L. J. (1983). *Striga* identification and control handbook. Information Bulletin No. 15. Patancheru, A. P., India: International Crops Research Institute for the Semi-Arid Tropics.
- Ransom, J. K. (2000). Long-term approaches for the control of *Striga* in cereals: field management options. *Crop Protect.* 19; 759-763.
- Raouf, S. S., Sedjhi, M., and Gholipouri, A. (2009). Effect of population density on yield and yield attributes of maize hybrids. *Research Journal of Biological sciences*, 4 (4): 377-378.
- Reddy, T. Y., and Reddi, G. H. S. (2007). Principles of agronomy, Kalyani Publishers, India. pp. 467-488.
- Reddy, M. S., Floyd, C. N., and Willey, R. W. (1980). Groundnut in Intercropping Systems. In: Proceedings of the International Workshop on Groundnuts, 13-17 October 1980, ICRISAT Center Patancheru, India.
- Rodenburg, J., Bastiaans, L., and Kropff, M. J. (2006). Characterization of host tolerance to *Striga hermonthica*. Euphytica. In: Larsson M. Soil fertility status and *Striga hermonthica* infestation relationship due to management practices in Western Kenya.



- Rodriguez, S. J. (2010). Photosynthesis carbohydrate levels and chlorophyll fluorescence estimated intercellular CO<sub>2</sub> in water stressed *Casuarina equisetifolia* Forest and Forest.*Pl. Cell Environ*, **22**:867-873.
- Rusinamhodzi, L., Nyagumbo, I., and Murwira, H. K. (2006). Farmer participatory evaluation of cotton-cowpea intercropping treatments. TSBF-CIAT, Harare (Unpublished).
- Sanginga, N., and Woomer P. L. (2009). Integrated soil fertility management in Africa: Principles, Practices and Development Process. (Eds.). Tropical Soil Biology and Fertility Institute of the International Centre for Tropical Agriculture. Nairobi. 263pp.
- Sauerbon, J., and Kroschel, J. (1996). Underrated methods of weed control, and their use in the agriculture of developing countries. In: Second International Weed Control Congress, Copenhagen, Denmark, pp. 611-621.
- Schulz, S., Hussaini, M. A., Kling, J. G., Berner, D. K., and Ike, F. O. (2003). Evaluation of integrated *Striga hermonthica* control strategies under farmer management. *Exp. Agric*, **39**: 98-105.
- Sekamatte, B. M., Ogenga-Latigo, M., and Russell-Smith, A. (2003). Effects of maizelegume intercrops on termite damage to maize, activity of predatory ants and maize yields in Uganda. *Crop. Prot*, 22:88-91.
- Shetty, S. V. R., Ntare, B. R., Bationo, A., and Renard, C. (1995). Millet and cowpea in mixed farming systems of the Sahel: A review of strategies for increased productivity and sustainability. In: Livestock and sustainable nutrient cycling



in mixed farming systems of sub-Saharan Africa. Volume 2: technical papers. Proceedings, Addis Ababa, Ethiopia, 22-26 November 1993. pp. 295-302.

- Simier. P, Constant. S., and Degrande, D. (2006). Impact of nitrate supply in C and N assimilation in the parasitic plant *Striga hermonthica* (Del.) Benth (Scrophulariaceae) and its host *Sorghum bicolor L. Plant Cell and Environment*, **29**:674–680.
- Singh, M., Swarnkar, G. B., and Lalta, P. (2003). Genetic variability and path coefficient analysis in advanced generation of bread wheat under rain fed condition. *Plant Archives*, **3**(1): 89-91.
- Smith, R. T., and Atkinson, K. (1975). Techniques in Pedology. (Ed). Elek Science, London. P. 27-28.
- Spencer, D. S. C., and Sivakumar, M. V. K. (1987). Pearl millet in African agriculture. Proceedings of the International Pearl Millet Workshop, 7-11 April 1986. ICRISAT Center, India, Patancheru, India.
- Sunda, W. (2014). Integrating *Striga* management strategies for improved maize production in Western Kenya. M.Sc. thesis, University of Eldoret. Pp 9-21.
- Taylor, J. R. N. (2006). Overview: Importance of sorghum in Africa. In (Ed) Brink,M; Belay, G. cereals and pulses, CTA, Wageninben University. The Netherlands, pp117.
- The Syngenta Foundation for Sustainable Agriculture. (2005). Harnessing modern science in Africa to sustain sorghum and pearl millet production for resource poor farmers. www.syngentafoundation.com/millet.htmi



- Thobatsi, T. (2009). Growth and yield responses of maize (*Zea mays* L.) and cowpea (*Vigna unguiculata* L.) in an intercropping system. MSc. Thesis, Pretoria University. p148.
- Trenbath, B. R. (1983). The dynamic properties of mixed crops. pp. 265-286. In: Frontiers of research in agriculture. Roy, S.K. (Ed.). Calcutta, India: Indian Statistical Institute.
- Tsubo, M., and Walker, S. (2003). Shade effects on Phaseolus vulgaris L. intercropped with Zea mays L. under well-watered conditions. J. Agronomy & Crop Science, 190: 168-174.
- Udom, G. N., Babatunde, F. E., and Tenebe, V. A. (2007). Suppression of witch-weed (*Striga hermonthica*) in sorghum: cowpea mixture as affected by cowpea varieties and planting patterns. *Int. J. Agric. Res.* **2**:269-272.
- Umba, U., Dashiell, K., Berner, D., and Ebong, U. U. (1999). Effect of soybean cultivars on *Striga* emergence and yield of the subsequent maize crop.Proceedings of Regional maize workshop 4-7th May, 1999, IITA Cotonou, Republic of Benin. pp. 321-329.
- Unnikrishnan, K.V., Balzor, S. R., Verma, A. P. S., and Sigh K. P. (2004). *Annals Agril. Res*, **25**(1): 111-113.
- Uzoma, K., Hari, U., Sangam, D., David, H., and Varshney, R. K. (2010). Genetic relationships among seven sections of genus *Arachis* studied by using SSR markers. BMC Plant Biology 10: 15. *Sustainable Agriculture*, **2**(**2**): 137-148.



- Vanisha, S., Nambiar, J. J., Dhaduk, N. S., Tosha, S., and Rujuta, D. (2011). Potential Functional Implications of Pearl Millet (*Pennisetum glaucum*) in Health and Disease. *Journal of Applied Pharmaceutical Science*, 1 (10): 63-66.
- Vesterager, J. M., Nielsen, N. E., and Hogh-Jensen, H. (2008). Effects of cropping history and phosphorus source on yield and nitrogen fixation in sole and intercropped cowpea-maize systems. *Nutr Cycl Agroecosyst*, 80: 61–73.
- Viljoen, J., and Allemann, J. (1996). Cowpea and maize intercropping. pp. 17-23. In: Training Course. Cowpeas.Vegetables and Ornamental Plant Institute, Agricultural Research Council, Roodeplaat.
- Vogt, W., Saurborn, J., and Honisch, M. (1991). *Striga hermonthica*, distribution and infestation in Ghana and Togo on grain crops. In: Ransom JK, Musselman LJ, Worsham AD and Parker C (Eds.), Proceedings of the Fifth International Symposium on Parasitic Weeds. CIMMYT, Nairobi, Kenya: pp. 272-276.
- Willey, R. W., Natarajan, M., Reddy, M. S., Rao, M. R., Nambiar, P. T.C. M., Kannaiyan, J., and Bhatnagar, V. S. (1983). Intercropping studies with annual crops. In: Better crop for food, Nugent, J. and M. O'Connor (Eds.), Pitman Co., London, UK.
- Willey, R. W., Rao, M. R., and Natarajan, M. (1980). Traditional cropping systems with pigeonpea and their improvement. In: Nene, Y. L. and Kumble, V. ICRISAT. 1981. Proceedings of the International Workshop on Pigeonpeas 1:16-18.



- Weber, G. Elemo, K., Lagoke, S. T. O., Awad, A., and Oikeh, S. (1995). Population dynamics and determinants of *S. hermonthica* on maize and sorghum in savanna farming systems. *Crop Protection*, 14: 284-287.
- Willey, R. W. (1979). Yield performance and land-use efficiency of barley and fababean mixed cropping in Ethiopian highlands. *European Journal of Agronomy*, 25:203-206.
- Woomer, P. L., and Savala, C. E. N. (2009). Mobilizing *Striga* control technologies in Kenya. African Crop Science Conference Proceedings, Sustainable Agriculture Research; Canadian Center of Science and Education, 2(2013): 678–680.
- Woomer, P. L., and Savala, C. E. N. (2008). Striga Technology Extension Project (STEP): Long Rains 2008 Report. Forum for Organic Resource management and Agricultural Technology. Nairobi, Kenya. 35 pp.
- Woomer, P. L., Langat, M., and Tingani, J. O. (2004). Maize Legume Intercropping Results in Above-and Below-ground Competitive advantage for Understorey Legumes, West Africa Journal of Applied Ecology, 6: 113-122.
- Zougmore, R., Kambou F. N., Ouattara, K., and Guillobez, S. (2000). Sorghumcowpea intercropping: An effective technique against runoff and soil erosion in the Sahel (Saria, BurkinaFaso). *Arid Land Res Manag*, **14**:328-332.



#### **APPENDICES**

Appendix 1: Analysis of variance for initial *Striga hermonthica* soil seed

Source of variation	d.f.	S.S.	m.s.	v.r. F pr.
Replication	2	1424	713	0.34
Variety	3	315400	78851	37.20 <.001
Cropping pattern	2	48600	24200	11.47 <.001
Variety × Cropping pattern	6	21133	10567	4.98 0.023
Residual	22	33911	2119	
Total	35	420468		

#### Appendix 2: Analysis of variance for postharvest Striga hermonthica soil

Source of variation	d.f.	S.S.	m.s.	v.r.	F pr.
Replication	2	115.84	57.37	1.23	
Variety	3	4690.78	1563.59	33.58	<.001
Cropping pattern	2	605.76	302.88	6.50	0.006
Variety $\times$ Cropping pattern	6	948.45	156.41	3.36	0.014
Residual	22	1014.47	46.56		
Total	35	7364.22			
	50	, : : : : : : : : : : : : : : : : : : :			

#### Appendix 3: Analysis of variance for pearl millet plant height, 3 WAP

Source of variation	d.f.	<b>S.S.</b>	m.s.	v.r.	F pr.
Replication 2	51.958	25.979	3.43		
Variety	3	210.914	70.305	9.27	<.001
Cropping pattern	2	30.177	15.089	1.99	0.161
Variety × Cropping pattern	6	24.329	4.055	0.53	0.776
Residual	22	166.800	7.582		
Total	35	484.178			



Source of variation	d.f.	S.S.	m.s.	v.r.	F pr.
Replication	2	178.55	89.27	1.37	
Variety	3	2772.71	924.24	14.14	<.001
Cropping pattern	2	1049.40	524.70	8.03	0.002
Variety $\times$ Cropping pattern	6	456.04	76.01	1.16	0.361
Residual	22	1438.07	65.37		
Total	35	5894.77			

#### Appendix 4: Analysis of variance for pearl millet plant height, 5 WAP

Appendix 5: Analysis of variance for pearl millet plant height, 7 WAP

Source of variation	d.f.	S.S.	m.s.	v.r.	F pr.
Replication	2	305.1	152.6	1.20	
Variety	3	3123.1	1041.0	8.18	<.001
Cropping pattern	2	2555.4	1277.7	10.04	<.001
Variety $\times$ Cropping pattern	6	1376.2	229.4	1.80	0.145
Residual	22	2799.5	127.3		
Total	35	10159.3			

#### Appendix 6: Analysis of variance for pearl millet plant height, 9 WAP

Source of variation	d.f.	<b>S.S.</b>	m.s.	v.r.	F pr.
Replication	2	114.74	57.37	1.23	
Variety	3	4690.78	1563.59	33.58	<.001
Cropping pattern	2	605.76	302.88	6.50	0.006
Variety $\times$ Cropping pattern	6	938.45	156.41	3.36	0.017
Residual	22	1024.47	46.57		
Total	35	7374.21			



Source of variation	d.f.	S.S.	m.s.	v.r.	F pr.
Replication	2	1149.6	574.8	2.37	
Variety	3	6268.1	2089.4	8.60	<.001
Cropping pattern	2	2017.0	1008.5	4.15	0.030
Variety $\times$ Cropping pattern	6	570.6	95.1	0.39	0.876
Residual	22	5344.1	242.9		
Total	35	15349.5			

## Appendix 7: Analysis of variance for pearl millet leaf area, 3 WAP

Appendix 8: Analysis of variance for pearl millet leaf area, 5 WAP

Source of variation	d.f.	S.S.	m.s.	v.r.	F pr.
Replication	2	539.9	269.9	0.71	
Variety	3	11692.9	3897.6	10.26	<.001
Cropping pattern	2	1060.7	530.4	1.40	0.269
Variety $\times$ Cropping pattern	6	1964.5	327.4	0.86	0.538
Residual	22	8360.7	380.0		
Total	35	23618			

#### Appendix 9: Analysis of variance for pearl millet leaf area, 7 WAP

Source of variation	d.f.	<b>S.S.</b>	m.s.	v.r.	F pr.
Replication	2	192.2	96.1	0.24	
Variety	3	11141.8	3713.9	9.19	<.001
Cropping pattern	2	5221.8	2610.9	6.46	0.006
Variety $\times$ Cropping pattern	6	4270.8	711.8	1.76	0.154
Residual	22	8891.8	404.2		
Total	35	29718.3			



Source of variation	d.f.	<b>S.S.</b>	m.s.	v.r.	F pr.
Replication	2	146.1	73.0	0.25	
Variety	3	11326.4	3775.5	12.88	<.001
Cropping pattern	2	6717.8	3358.9	11.46	<.001
Variety × Cropping pattern	6	4360.3	726.7	2.48	0.055
Residual	22	6449.9	293.2		
Total	35	29000			

#### Appendix 10: Analysis of variance for pearl millet leaf area, 9 WAP

## Appendix 11: Analysis of variance for tiller count, 3 WAP

Source of variation	d.f.	S.S.	m.s.	v.r.	F pr.
Replication	2	0.3539	0.1769	1.38	
Variety	3	0.5244	0.1748	1.37	0.279
Cropping pattern	2	1.5272	0.7636	5.97	0.008
Variety $\times$ Cropping pattern	6	2.6906	0.4484	3.51	0.014
Residual	22	2.8128	0.1279		
Total	35	7.9089			

## Appendix 12: Analysis of variance for tiller count, 5 WAP

Source of variation Replication	d.f. 2	s.s. 0.5017	m.s. 0.2508	v.r. 0.66	F pr.
Variety	3	1.8897	0.6299	1.66	0.205
Cropping pattern	2	3.2850	1.6425	4.32	0.026
Variety × Cropping pattern	n 6	2.0861	0.3477	0.91	0.503
Residual	22	8.3650	0.3802		
Total	35	16.1275			



Source of variation	d.f.	S.S.	m.s.	v.r.	F pr.
Replication	2	0.4650	0.2325	1.26	
Variety	3	3.5300	1.1767	6.37	0.003
Cropping pattern	2	2.5417	1.2708	6.88	0.005
Variety $\times$ Cropping pattern	6	2.0917	0.3486	1.89	0.128
Residual	22	4.0617	0.1846		
Total	35	12.6900			

## Appendix 13: Analysis of variance for tiller count, 7 WAP

Appendix 14: Analysis of variance for tiller count, 9 WAP

Source of variation	d.f.	S.S.	m.s.	v.r.	F pr.
Replication	2	0.0939	0.0469	0.47	
Variety	3	4.4564	1.4855	14.8	1 <.001
Cropping pattern	2	3.0022	1.5011	14.97	7 <.001
Variety × Cropping pattern	6	2.3178	0.3863	3.85	0.009
Residual	22	2.2061	0.1003		
Total	35	12.0764			

Source of variation	d.f.	S.S.	m.s.	v.r.	F pr.
Replication	2	0.7714	0.3857	2.98	
Variety	3	2.7851	0.9284	7.18	0.002
Cropping pattern	2	0.1301	0.0651	0.50	0.611
Variety × Cropping pattern	n 6	0.5228	0.0871	0.67	0.672
Residual	22	2.8439	0.1293		
Total	35	7.0534			
		132			



Source of variation	d.f.	S.S.	m.s.	v.r.	F pr.
Replication	2	0.7072	0.3536	3.46	
Variety	3	0.7364	0.2455	2.40	0.095
Cropping pattern	2	0.7606	0.3803	3.72	0.040
Variety × Cropping patte	rn 6	0.8794	0.1466	1.44	0.246
Residual	22	2.2461	0.1021		
Total	35	5.3297			

### Appendix 16: Analysis of variance for productive tiller count, 9 WAP

Appendix 17: Analysis of variance for days to 50% heading

Source of variation	d.f.	s.s. m.s. v.r. F pr.
Replication	2	0.3889 0.1944 0.68
Variety	3	277.1944 92.3981 323.80 <.001
Cropping pattern	2	5.7222 2.8611 10.03 <.001
Variety $\times$ Cropping pattern	6	16.7222 2.7870 9.77 <.001
Residual	22	6.2778 0.2854
Total	35	306.3056

#### Appendix 18: Analysis of variance for Striga count, 8 WAP

	1.0				
Source of variation	d.f.	S.S.	m.s.	v.r.	F pr.
Replication	2	7.762	3.881	1.70	
Variety	3	27.990	9.330	4.08	0.019
Cropping pattern	2	25.275	12.638	5.52	0.011
Variety $\times$ Cropping pattern	6	63.923	10.654	4.66	0.003
Residual	22	50.322	2.287		
Total	35	175.272			



Source of variation	d.f.	S.S.	m.s.	v.r.	F pr.
Replication	2	6.836	3.418	1.19	
Variety	3	46.522	15.507	5.39	0.006
Cropping pattern	2	34.544	17.272	6.00	0.008
Variety $\times$ Cropping pattern	6	237.744	39.624	13.76	<.001
Residual	22	63.351	2.880		
Total	35	388.996			

## Appendix 19: Analysis of variance for Striga count, 10 WAP

Appendix 20: Analysis of variance for Striga count, 12 WAP

Source of variation	d.f.	S.S.	m.s.	v.r.	F pr.
Replication	2	3.421	1.711	0.43	
Variety	3	147.868	49.289	12.30	<.001
Cropping pattern	2	105.299	52.650	13.13	<.001
Variety $\times$ Cropping pattern	6	389.094	64.849	16.18	<.001
Residual	22	88.187	4.008		
Total	35	733.869			

Appendix 21:	Analysis of	variance for	r <i>Striga</i> count.	14 WAP
	1111111 010 01			

Source of variation	d.f.	<b>S.S.</b>	m.s.	v.r.	F pr.
Replication	2	6.660	3.330	1.30	
Variety	3	9.497	3.166	1.24	0.320
Cropping pattern	2	0.243	0.122	0.05	0.954
Variety $\times$ Cropping pattern	6	7.885	1.314	0.51	0.791
Residual	22	56.233	2.556		
Total	35	80.519			



Source of variation	d.f.	S.S.	m.s.	v.r.	F pr.
Replication	2	1.8810	0.9405	1.84	
Variety	3	5.7804	1.9268	3.76	0.026
Cropping pattern	2	5.1319	2.5659	5.01	0.016
Variety $\times$ Cropping pattern	6	12.9471	2.1579	4.21	0.006
Residual	22	11.2739	0.5124		
Total	35	37.0143			

### Appendix 22: Analysis of variance for Striga biomass, 8 WAP

Appendix 23: Analysis of variance for Striga biomass, 10 WAP

Source of variation	d.f.	S.S.	m.s.	v.r.	F pr.
Replication	2	2.2643	1.1321	1.20	
Variety	3	16.5594	5.5198	5.86	0.004
Cropping pattern	2	13.1324	6.5662	6.97	0.005
Variety $\times$ Cropping pattern	6	82.5141	13.7524	14.60	<.001
Residual	22	20.7195	0.9418		
Total	35	135.1897			

#### Appendix 24: Analysis of variance for Striga biomass, 12 WAP

Source of variation Replication	d.f. 2	s.s. 1.759	m.s. 0.880	v.r. <u>0.67</u>	F pr.
Variety	3	50.932	16.977	12.96	<.001
Cropping pattern	2	34.880	17.440	13.31	<.001
Variety $\times$ Cropping pattern	6	143.439	23.907	18.25	<.001
Residual	22	28.822	1.310		
Total	35	259.833			



Source of variation	d.f.	S.S.	m.s.	v.r.	F pr.
Replication	2	2.6675	1.3337	1.81	
Variety	3	3.7075	1.2358	1.68	0.201
Cropping pattern	2	0.0184	0.0092	0.01	0.988
Variety $\times$ Cropping pattern	6	2.4014	0.4002	0.54	0.770
Residual	22	16.2133	0.7370		
Total	35	25.0080			

### Appendix 25: Analysis of variance for Striga biomass, 14 WAP

#### Appendix 26: Analysis of variance for cumulative Striga count

Source of variation	d.f.	S.S.	m.s.	v.r.	F pr.
Replication	2	1.8370	0.9185	3.86	
Variety	3	26.3637	8.7879	36.88	<.001
Cropping pattern	2	9.2725	4.6362	19.46	<.001
Variety $\times$ Cropping pattern	6	27.5707	4.5951	19.29	<.001
Residual	22	5.2416	0.2383		
Total	35	70.2856			

#### Appendix 27: Analysis of variance for panicle length (cm)

Source of variation	d.f.	S.S.	m.s.	v.r.	F pr.
Replication	2	0.0817	0.0408	0.06	
Variety	3	1771.6833	590.5611	821.69	<.001
Cropping pattern	2	0.2217	0.1108	0.15	0.858
Variety $\times$ Cropping pattern	6	2.2517	0.3753	0.52	0.785
Residual	22	15.8117	0.7187		
Total	35	1790.0500			



Source of variation	d.f.	S.S.	m.s.	v.r. F pr.
Replication	2	0.06222	0.03111	1.21
Variety	3	79.51417	26.50472	1033.06 <.001
Cropping pattern	2	0.01722	0.00861	0.34 0.718
Variety × Cropping pattern	6	0.25167	0.04194	1.63 0.185
Residual	22	0.56444	0.02566	
Total	35	80.40972		

#### Appendix 28: Analysis of variance for panicle girth (cm)

Appendix 29: Analysis of variance for panicle weight (g)

Source of variation	d.f.	S.S.	m.s.	v.r.	F pr.
Replication	2	11.060	5.530	0.62	
Variety	3	59.816	19.939	2.24	0.112
Cropping pattern	2	13.832	6.916	0.78	0.473
Variety $\times$ Cropping pattern	6	19.553	3.259	0.37	0.893
Residual	22	196.107	8.914		
Total	35	300.367			

#### Appendix 30: Analysis of variance for pearl millet 1000 grain weight (g)

Source of variation	d.f.	S.S.	m.s.	v.r. F pr.
Replication Variety	2 3	0.05056 79.80972	0.02528 26.60324	0.78 824.97 <.0
Cropping pattern	2	0.07389	0.03694	1.15 0.3
Variety × Cropping pattern	6	0.34611	0.05769	1.79 0.1
Residual	22	0.70944	0.03225	
Total	35	80.98972		



Source of variation	d.f.	S.S.	m.s.	v.r.	F pr.
Replication	2	7222	3611	0.80	
Variety	3	65556	21852	4.83	0.010
Cropping pattern	2	60556	30278	6.70	0.005
Variety × Cropping pattern	6	12778	2130	0.47	0.822
Residual	22	99444	4520		
Total	35	245556			

#### Appendix 31: Analysis of variance for pearl millet grain yield (kg/ha)

#### Appendix 32: Analysis of variance for pearl millet Stover yield (kg/ha)

Source of variation	d.f.	S.S.	m.s. v.r. F pr.
Replication	2	31667	15833 0.26
Variety	3	8227500	2742500 45.88 <.001
Cropping pattern	2	1680000	840000 14.05 <.001
Variety $\times$ Cropping pattern	6	653333	108889 1.82 0.141
Residual	22	1315000	59773
Total	35	11907500	

## Appendix 33: Analysis of variance for cowpea plant height (cm), 7 WAP

Source of variation	d.f.	S.S.	m.s.	v.r.	F pr.
Replication Variety	2 4	89.22 464.53	44.61 116.13	1.16 3.01	0.050
Cropping pattern	2	22.62	11.31	0.29	0.750
Variety × Cropping pattern	2	330.48	165.24	4.28	0.032
Residual	16	617.37	38.59		
Total	26	1524.21			



#### Appendix 34: Analysis of variance for cowpea number of leaf branches per plant

Source of variation	d.f.	S.S.	m.s.	v.r.	F pr.
Replication	2	0.0263	0.0131	0.13	
Variety	4	2.6139	0.6535	6.25	0.003
Cropping pattern	2	0.8400	0.4200	4.02	0.039
Variety × Cropping pattern	n 2	0.5607	0.2804	2.68	0.099
Residual	16	1.6733	0.1046		
Total	26	5.7142			

#### Appendix 35: Analysis of variance for cowpea number of leaves per plant, 7 WAP

Source of variation	d.f.	S.S.	m.s.	v.r.	F pr.
Replication	2	41.49	20.74	0.70	
Variety	4	1161.45	290.36	9.80	<.001
Cropping pattern	2	114.54	57.27	1.93	0.177
Variety × Cropping pattern	u 2	689.70	344.85	11.64	<.001
Residual	16	474.07	29.63		
Total	26	2481.24			

#### Appendix 36: Analysis of variance for number of nodules per plant

Source of variation	d.f.	S.S.	m.s.	v.r.	F pr.
Replication Variety	2 4	2.17 448.17	1.09 112.04	0.08 7.87	0.001
Cropping pattern	2	37.45	18.73	1.32	0.296
Variety × Cropping patter	n 2	325.25	162.62	11.42	<.001
Residual	16	227.78	14.24		
Total	26	1040.82			



Source of variation	d.f.	S.S.	m.s.	v.r.	F pr.
Replication	2	0.0319	0.0159	0.12	
Variety	4	2.7913	0.6978	5.06	0.008
Cropping pattern	2	0.1838	0.0919	0.67	0.528
Variety × Cropping pattern	n 2	2.9413	1.4706	10.66	0.001
Residual	16	2.2081	0.1380		
Total	26	8.1563			

#### Appendix 37: Analysis of variance for nodule dry weight (g)

Appendix 38: Analysis of variance effective nodule percent

Source of variation	d.f.	S.S.	m.s. v.r.	F pr.
Replication	2	83.75	41.88 1.14	
Variety	4	77.21	19.30 0.53	0.719
Cropping pattern	2	0.90	0.45 0.01	0.988
Variety × Cropping pattern	2	111.11	55.55 1.51	0.250
Residual	16	587.69	36.73	
Total	26	860.66		

#### Appendix 39: Analysis of variance for number of pods per plant of cowpea

Source of variation	d.f.	S.S.	m.s.	v.r.	F pr.
Replication	2	2.2067	1.1033	1.73	
Variety	4	8.6900	2.1725	3.41	0.034
Cropping pattern	2	0.0017	0.0008	0.00	0.999
Variety × Cropping patte	ern 2	3.3683	1.6842	2.65	0.102
Residual	16	10.1800	0.6363		
Total	26	24.4467			



Source of variation	d.f.	S.S.	m.s.	v.r.	F pr.
Replication	2	5.2941	2.6470	4.84	
Variety	4	3.4691	0.8673	1.59	0.226
Cropping pattern	2	0.4538	0.2269	0.42	0.667
Variety × Cropping pattern	2	3.5046	1.7523	3.21	0.067
Residual	16	8.7459	0.5466		
Total	26	21.4674			

#### Appendix 40: Analysis of variance for number of seeds per pod of cowpea

#### Appendix 41: Analysis of variance for 100 seed weight (g) of cowpea

Source of variation	d.f.	S.S.	m.s.	v.r.	F pr.
Replication	2	0.6541	0.3270	0.83	
Variety	4	1.3607	0.3402	0.86	0.509
Cropping pattern	2	0.6017	0.3008	0.76	0.484
Variety × Cropping pattern	2	2.5250	1.2625	3.19	0.068
Residual	16	6.3326	0.3958		
Total	26	11.4741			

#### Appendix 42: Analysis of variance for cowpea grain yield (kg/ha)

Source of variation	d.f.	S.S.	m.s.	v.r. F pr.
Replication Variety	2 4	1422 315400	711 78850	0.34 37.20 <.001
Cropping pattern	2	48600	24300	11.47 <.001
Variety $\times$ Cropping pattern	2	21133	10567	4.99 0.021
Residual	16	33911	2119	
Total	26	420467		
		141		



Source of variation	d.f.	S.S.	m.s.	v.r. F pr.
Replication	2	7319	3659	2.68
Variety	4	43463	10866	7.97 <.001
Cropping pattern	2	72600	36300	26.62 <.001
Variety $\times$ Cropping pattern	2	13567	6783	4.98 0.021
Residual	16	21815	1363	
Total	26	158763		

#### Appendix 43: Analysis of variance for cowpea haulm yield (kg/ha)

#### Appendix 44: Analysis of variance for partial land equivalent ratio (PLERc)

Source of variation	d.f.	S.S.	m.s.	v.r. F pr.
Replication	2	0.004975	0.002488	0.42
Variety	3	0.121979	0.040660	6.84 0.005
Cropping pattern	1	0.130538	0.130538	21.96 <.001
Variety × Cropping pattern	n 3	0.053746	0.017915	3.01 0.066
Residual	14	0.083225	0.005945	
Total	23	0.394462		

#### Α

Appendix 45: Analysis of variance for partial land equivalent ratio (PLERm)

Source of variation	d.f.	S.S.	m.s.	v.r. F pr.
Replication Variety	2 3	0.00032 0.03427	0.00016 0.01142	0.01 0.73 0.549
Cropping pattern	1	0.00015	0.00015	0.01 0.923
Variety $\times$ Cropping pattern	3	0.26437	0.08812	5.65 0.009
Residual	14	0.21819	0.01558	
Total	23	0.51729		



Source of variation	d.f.	S.S.	m.s.	v.r. F pr.
Replication	2	0.00306	0.00153	0.14
Variety	3	0.09375	0.03125	2.88 0.074
Cropping pattern	1	0.11620	0.11620	10.70 0.006
Variety × Cropping pattern	3	0.43291	0.14430	13.28 <.001
Residual	14	0.15207	0.01086	
Total	23	0.79800		

# Appendix 46: Analysis of variance for land equivalent ratio (LER)

